


COLLECTION HOTTUB AND SVVIMSPA



CONTENTS



THE BEST MOMENT OF THE DAY

Maybe you've spent hours in a successful meeting,
Or played a gruelling five-a-side football match with your friends.

Perhaps you've been on your feet all day shopping,
Or out travelling to explore wonderful new locations.

All these things require effort.

They are the exciting yet small adventures of everyday life.

The ones that give you real pleasure, purpose and a feeling of fulfilment.

As great as they are they can also be tiring.


Now is the time to turn an exceptional or a tiring day into a perfect one.

The moment that refreshes you to face new challenges tomorrow.

Your Hot Tub Jacuzzi®.

It's not just a matter of hydromassage technology, we're talking about real science that produces authentic, all-round well-being.

It's the best moment of the day.



JACUZZI® BRAND IS AN ICON

Renowned for its performance reliability and ease of use, we set the standard by which all hot tubs are measured. While imitation may be the sincerest form of flattery, only 65 years of innovation can produce hot tub designs made to the demanding standards of the Jacuzzi[®] Brand.













Hot Tubs

Swim Spas

Showers







Bathtubs

Saunas

Commercial

Jacuzzi[®] Brand products are manufactured in 5 countries, enjoyed in more than 100 countries worldwide, and employ thousands of people around the world. Representing decades of innovation, design, performance and ease of use, the Jacuzzi[®] Brand is trusted by millions of customers globally.



BRAND STORY

When the seven Jacuzzi brothers emigrated from Italy to the United states, they had no idea that a pump they designed for orchards would revolutionise hydrotherapy in the home. And while the family's critical need to change the life of a child triggered this therapeutic invention, a desire for wellness pioneered an industry.



Jacuzz^{i®} create and market the world's first integrated whirlpool bath, the 'Roman'



1960

New features that can be used indoors and outdoors are introduced such as waterfalls



1980

1956

First hydromassage prototype is created

1970



First self-contained family-size spa is created

1990



First outdoor spa range



The experience of total immersion and top performance for a family spa



2000

Virtus Design Dodo Arslan and Jacuzzi® Design



2018

New collection J-300[™]



2020

2010



Jacuzzi[®] is now one of the leading brands in hydromassage innovation

2019



Jacuzzi® Swim Spa

PERFORMANCE

Jacuzzi® premium products support the needs of high endurance athletes and teams who are committed to maintaining and improving their quality of life, both during and beyond their active careers through the power of hydrotherapy. Whether you're a professional athlete or a weekend warrior, Jacuzzi® products increase your ability to recover, relax and perform, harnessing water's natural ability to heal the mind, body and soul.

The Jacuzzi® Brand proudly partners with endurance athletes and professional teams around the world.



JANET EVANS



MIKE ERUZIONE



AMY PURDY



TRACE WORTHINGTON



MELISSA STOCKWELL



JOEY MANTIA Olympian and World Champion



SALLY GUNNELL



THURL BAILEY Retired NBA Player and Inspirational Olympian and World Cup Ski Racer



STEVE NYMAN



TIM JITLOFF 2X Olympian and U.S. Ski Team Member



KIMBERLEY MORRISON



JASON LINDSAY

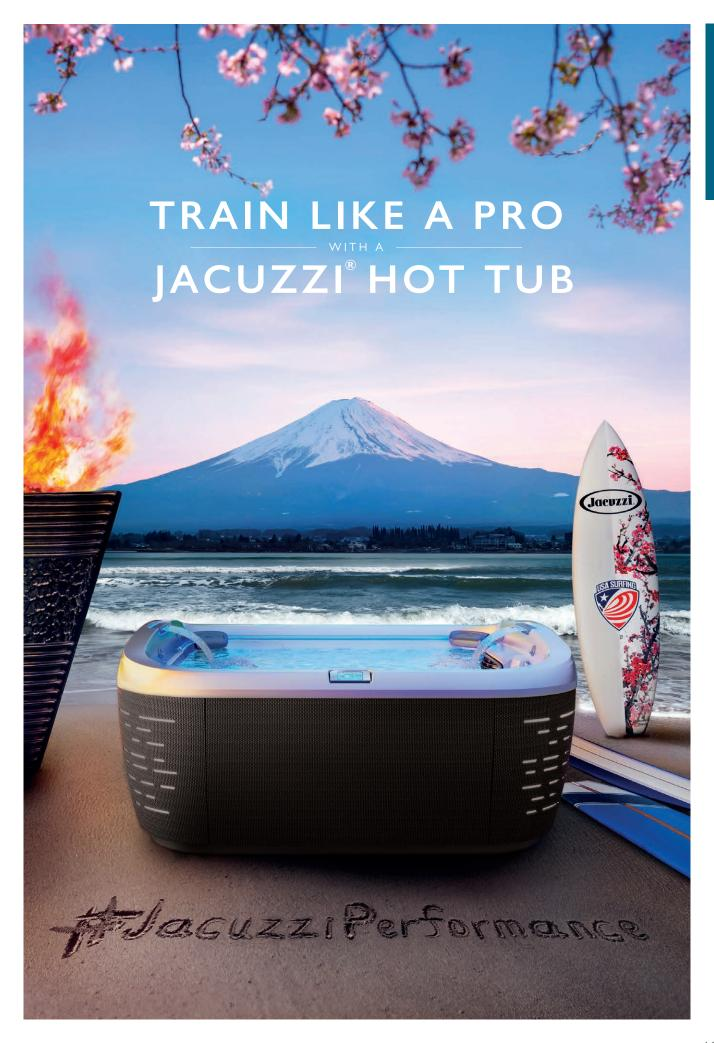


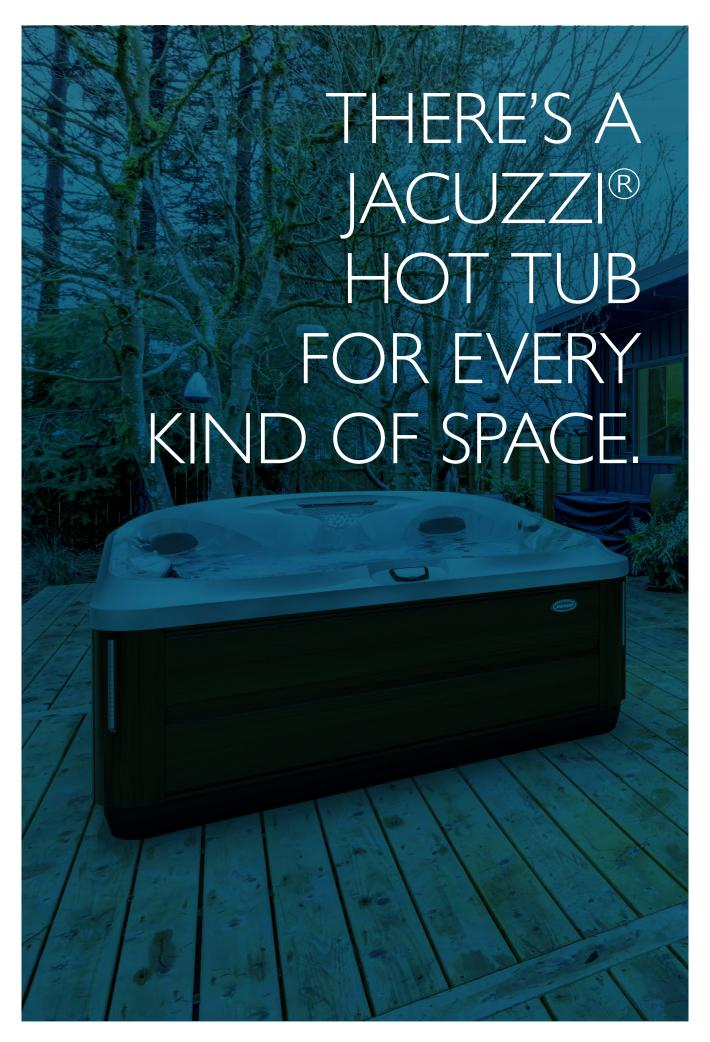
CYDNEY CLANTON






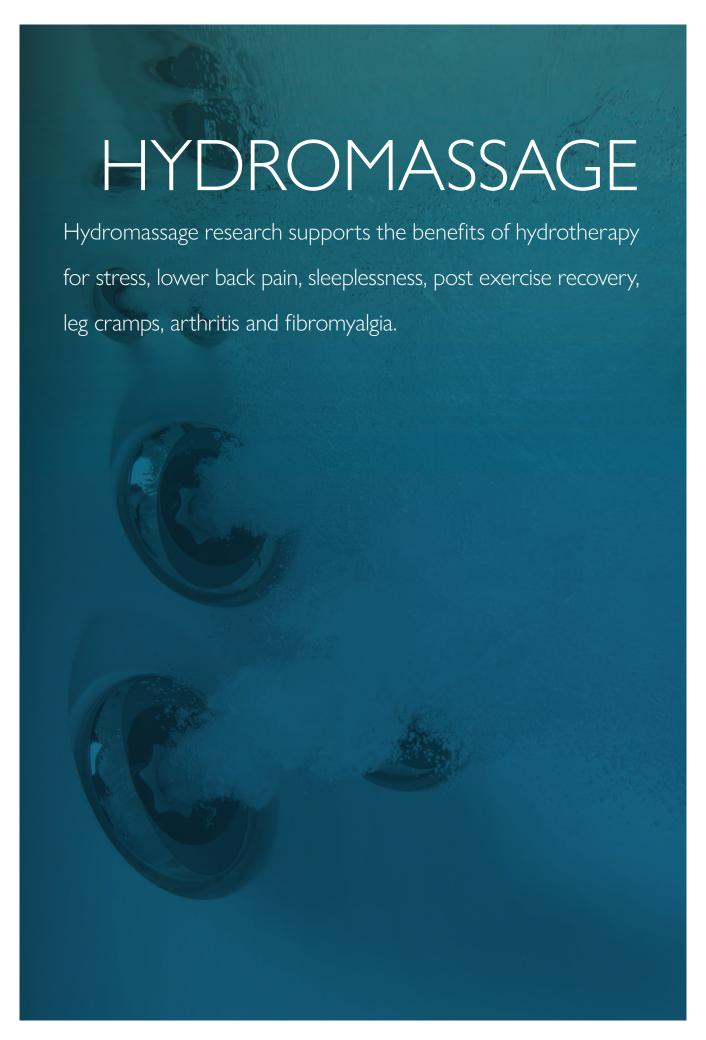






Whether your outdoor or indoor space is generous, compact or somewhere in between, there's a Jacuzzi[®] hot tub to fit. From a lawn fringed patio to a terrace, you can be sure that our ingeniously designed and easy to install range will be right at home. With no need for outdoor plumbing, your hot tub can be conveniently installed into an area that best suits the way you live.




























J-500 $^{\text{TM}}$, J-400 $^{\text{TM}}$, AND J-300 $^{\text{TM}}$

POWERPRO® JETS COLLECTION KEY



EXCLUSIVE POWERPRO® JET SYSTEM

Utilising Jacuzzi[®] Aqualibrium[®], the combination of versatile PowerPro[®] Jets, and our ergonomically designed seats, our products deliver an adjustable high-flow, low-pressure hydromassage that feels like no other.

AQUALIBRIUM®

The perfect mix of air and water.



The full coverage neck and back seat not only delivers deep, adjustable pressure to relieve chronic aches and pains. The FX-12 seat also targets muscle tension in your calves and feet for a full-body experience.

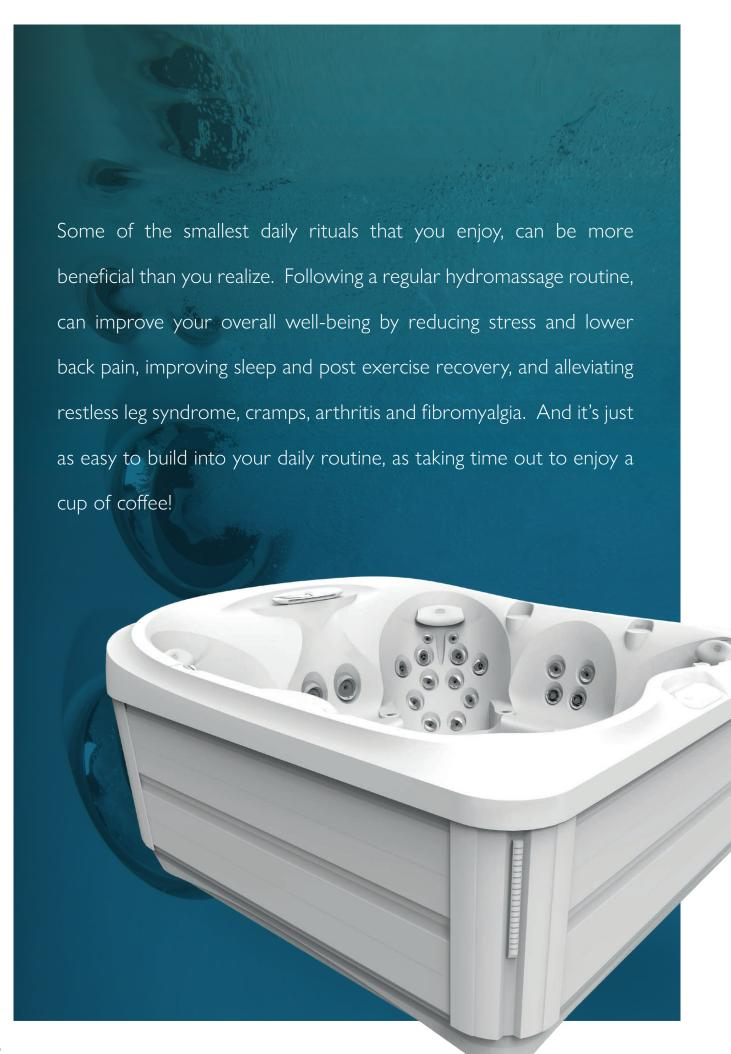


The RX rotating nozzle in the therapeutic seat offers back and neck support for the perfect hydromassage.

muscle groups of your legs and lower

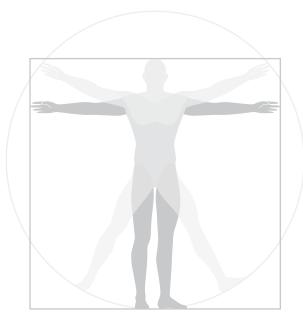




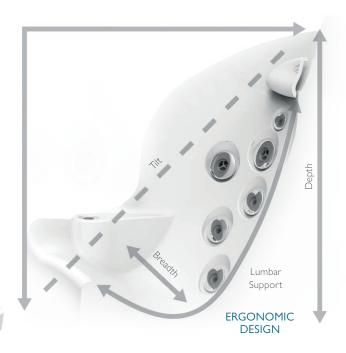


ANTHROPOMETRIC DIMENSIONS

By studying the anthropometric dimensions of the 5^{th} percentile of females and 95^{th} percentile of males, we can design hot tubs based on the average dimensions of 90% of the population to deliver a personalized massage.



MUSCLE STRUCTURE JET CONFIGURATION

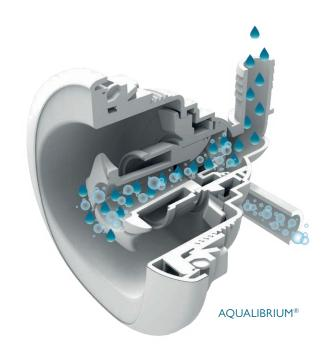


ERGONOMIC SEATING

Seats designed to follow the contours of the body and recessed jets placed to perfectly match the muscle structure of the human form deliver a comfortable, premium hydromassage experience for most body types.

COMPLETE BALANCE

Using the Aqualibrium® Formula, each jet is individually calibrated to deliver the perfect balance of air and water, then precisely paired with the exact pump-to-jet ratio needed to ensure a balanced experience in each and every seat.



ERPRO® JETS*


























J-500™, J-400™, AND J-300™

POWERPRO® JETS COLLECTION KEY







Based on FX technology, the FX Smallets are perfect for a focused massage on key pressure points such as your feet.



PowerPro[®]

The unique rifling action creates a rejuvenating, spiral stream of air and water, perfect for stimulating muscle groups.



PowerPro[®] **FX** Rotational

Focusing on smaller muscle groups with a kneading effect, the FX Rotational Jet stimulates surrounding tissue.



PowerPro® NX2 NX2

This directional jet effectively relieves tension and strain in the sensitive and hard-to reach neck area through a highly focused stream of water.

More jets do not necessarily equal a better hydromassage, but the right jets do. From the perfect mix of air and water to the careful placement of each exclusive PowerPro® jet, we deliver the optimal massage. And that is why the Jacuzzi® brand is recognised by consumers as the industry leader.





With a wide swath that provides an exceptional massage for large muscles, the rotational action can help overworked, overstressed muscles and joints.



PowerPro® MX2

Based on the form and function of the original Jacuzzi® Jet, the newgeneration jets deliver maximum volume at a higher air-to-water ratio to deliver a bold massage to the muscles in the lower back.



PowerPro® RX

The spinning RX Jet delivers comforting relief to the back and shoulders utilizing the highest performance hydromassage the Jacuzzi® Brand offers.



PowerPro® FX Directional

Designed to relieve tension and improve circulation, this spiral action directional jet delivers a bold, targeted massage to the hips.



PowerPro® BX

Exclusive to the J-300[™] collection, the comforting yet rejuvenating bubbling effect massages the calves.



PowerPro® FX Large

Focusing on the middle of the back to relieve tension and muscle strain, the spiral action massage promotes better circulation.



PX PX PX

Perfect for small muscle groups in the wrists, hands and legs, the gentle pulsating massage can be adjusted for different rates of flow.

PowerPro® Jets are available in select models in the J-500 $^{\text{\tiny{TM}}}$, J-400 $^{\text{\tiny{TM}}}$, J-300 $^{\text{\tiny{TM}}}$, Design and Professional collections and in the hydromassage seats of the Swim Spas. Sizes shown are approximate.

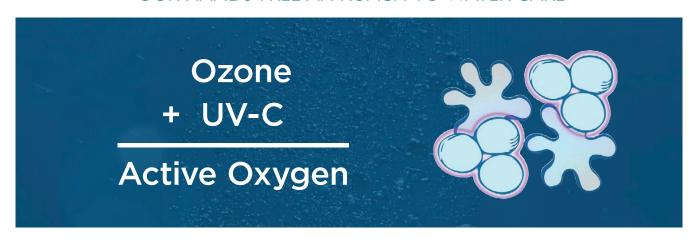


UV-C SYSTEM \checkmark



- Nature-inspired technology neutralizes pathogens
- Works with traditional chlorine or bromine sanitizer
- Same technology used in bottled drinking water, aquariums, and healthcare

OUR HANDS-FREE APPROACH TO WATER CARE



CLEARRAY ACTIVE OXYGEN™



Clearray Active Oxygen™ is a new water treatment technology that combines the action of ozone with UV-C rays to increase the disinfection of your hot tub water and reduce the use of chemicals.

A small amount of ozone is introduced into the hot tub water. The ozonated water is treated by the UV-C rays, which triggers a natural reaction. The water with active oxygen destroys most of the pathogens in the water in a very natural way. The clean, clear water is then pumped back into the hot tub where it continues to clean and polish the water, breaking down the contaminants so it can be easily be removed through the filters.

5-STAGE FILTRATION PROCESS*



STAGES 1&2

The surface skimming weir and ProCatch™ bag work together to clean the surface while trapping large debris for easy removal.

STAGE

The ProClarity® filter on the ProStream™ circulation pump helps ensure clean, sparkling water quickly by catching tiny debris and particles that other filters miss.

STAGE 4

The ProStream™ circulation pumps pulls the water through a ProClear® filter that works to clarify water even when the jets are not running.

STAGE

The ProClear® filter operates with your hot tub's hydromassage pump to remove large and small particles providing the cleanest water.

All Jacuzzi® hot tub collection models use special water treatments and multi-stage filtration to ensure your hot tub water is disinfected.

* Stages of filtration vary by collection





INNOVATION

The exclusive SmartTub[™] system is engineered to maximize your relaxation, recovery, and energysaving potential. It's easier than ever to use and maintain your Jacuzzi[®] Hot Tub.





Alexa, ask my hot tub to start my massage

SIMPLIFIED HOT TUB OWNERSHIP AT YOUR FINGERTIPS



- Manage your vacation home hot tub
- · Change temperature and lighting
- Control energy savings and filtration





• Delivers energy usage estimates





- Always connected with cellular based service
- Activate hot tub with your Smart Home device
- Access personalized tips and how-to videos











SmartTub™ system uses cellular-based communication and requires cell service from our provider partner in your area. See website for details. Requires subscription beginning in second year of ownership.

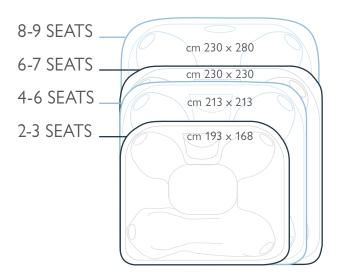
Estimates are based on sensor readings and are not meant to match your utility measurements, see your local utility company for specifics to your local system.

COLLECTIONS

1. SELECT THE SIZE AND NUMBER OF SEATS

A common misconception about hot tub size is that you're limited to models with less seating options when yard space is limited.

The good news is that a hot tub with more massage combinations requires only a slightly larger footprint; sometimes a matter of only a few inches.



2. SELECT THE CONFIGURATION OF THE SEATS

LOUNGE

As well as offering several seats, the hot tub with lounge allows for a complete individual massage while lying back.

OPEN SEATING


The hot tub with side-by-side seating offers various types of massage.





3. FIND THE COLLECTION THAT'S RIGHT FOR YOU







J-500TM

FEATURES:

- SmartTub™
- PowerPro® Jets
- PowerPro® Jets, Specialty PowerPro® FX-D Jet
- Dual multi-color Waterfalls
- ProTouch[™] Glass Control
- ProEdge[™] Interior Illumination
- Integrated Corner Exterior Lighting
- CLEARRAY Active Oxygen[™] Low output ozone generator + UV-C
- 5-Stage Filtration System
- ProStream[™] Filter Pump
- Propolymer[™] Foundation
- Quick Drain System
- Soft Headrest
- BLUEWAVE® Stereo, Premium Speakers, Amplified Sub-Woofer
- Curvalux[™] Designer Woven Exterior
- ProLast[™] Cover



REFLEXOLOGY FOOT DOME

• The J-575[™] offers a lateral foot massage that is the perfect way to relax after a long day at the office, an intense workout or long hours on your feet.



WATERCOLOUR™ WATERFALLS

- Dual facing waterfalls, combined with ProEdge[™] Interior Lighting provide a 360° fibreoptic experience which creates a complete environment of relaxation that can be tailored to your mood.
- The waterfalls create a relaxing head and neck massage to help unwind after a long day and work in harmony to provide an exceptional massage for the larger back muscles.



RX THERAPY FULL BODY LOUNGER

- The J-575[™] lounger is a fully immersive experience with focused and deep tissue massage jets for your back and hips to softer less vigorous jet options for the back of your legs and feet.
- The lounger has been upgraded and debuts two large FX Directional jets that create a kneading effect, which stimulates the muscle tissue in the hips for a superior massage experience.
- The J-575[™] hydrotherapy seat incorporates comfortable arms rests which also include advanced PX therapy jets for a pulsating wrist massage.





J-500[™], J-400[™] AND J-300[™]















POWERPRO® JETS COLLECTION KEY



LOUNGE

5-6 Seats

DIMENSIONS* 231 cm x 231 cm x 95/107 H cm

DRY WEIGHT 407 kg

TOTAL FILLED WEIGHT 2.470 kg

AVERAGE SPA VOLUME 1.685 |

ELECTRICAL 220-240 VAC 50Hz 30A

TOTAL JETS BY TYPE: 49

















SHELL COLOR



Platinum

CURVALUX™ **PANEL**



Silverwood

 $\mathsf{PROLAST}^\mathsf{TM}$ **COVER**



Black









x5-6 LOUNGE J-575 M





Never just a hot tub, this is an iconic centrepiece with style and excellence woven in.



95/107 cm





CLEARRAY ACTIVE OXYGEN™

REVERSIBLE CONTROLS







DOUBLE WATERFALL

MULTICOLOR

TOTAL POWERPRO® JETS:	49
DRY WEIGHT:	407 kg
TOTAL FILLED WEIGHT:	2.470 kg
ELECTRICAL REQUIREMENTS:	220-240 VAC 50Hz 30A
COLOURS AND FINISHINGS:	page 114 - 117



231 cm

231 cm



J-400[™] COLLECTION





$J-400^{\mathsf{TM}}$

FEATURES:

- SmartTub™
- Distinct High Back Design
- PowerPro® Jets, Specialty PowerPro® RX and PX Jets
- WatercolourTM Waterfall
- ProTouch™ Control
- Premium Led Lighting
- Exterior Lights
- Illuminated Deviators and Cup Holders
- CLEARRAY Active Oxygen[™]
 Low output ozone generator + UV-C
- 5-Stage Filtration System
- ProStream[™] Filter Pump
- Propolymer[™] Foundation
- Quick Drain System
- Tool-Free Cabinet Removal
- Adjustable Headrest
- Status Indicator Light
- ProFinish[™] Cabinetry
- ProLast[™] covers

OPTIONAL FEATURES:

 BLUEWAVE® Stereo, Premium Speakers, Amplified Sub-Woofer



IN J-495 $^{\text{TM}}$, J-485 $^{\text{TM}}$ AND J-475 $^{\text{TM}}$ FOOT DOME

- Positioned centrally in the footwell so that multiple users can benefit from this hydrotherapy massage feature no matter where you are sitting in the hot tub.
- This massage capability is ideal to help you unwind after a long day at work, a heavy workout or prolonged time on your feet.



J-495[™], J-445[™] AND J-435[™] EXTRA LARGE WATERCOLOUR[™] WATERFALL

- Extra large double waterfalls which act as a soothing water feature and as a relaxing head and neck massage to help unwind after a long day.
- This combined with large rotational jets for a focused back massage designed to release and sooth aches and pains.
- The chromotherapy lighting controlled via the ProTouch™ control panel allows you to set the scene and create an ambiance tailored to your needs or occasion.



J-475™AND J-435™ FULL BODY MASSAGE LOUNGER

- The J-400™ lounger is a fully immersive experience with focused and deep tissue massage jets for your back and hips to delicate and sensual blowers for the back of your legs and feet.
- Create that feeling of lying in bed in total relaxation in this custom hydromassage setting.







J-500[™], J-400[™] AND J-300[™]















POWERPRO® JETS COLLECTION KEY





8-9 Seats

DIMENSIONS 231 cm x 279 cm x 95/110 H cm

DRY WEIGHT 495 kg

TOTAL FILLED WEIGHT 3.030 |

AVERAGE SPA VOLUME

1.893 I

ELECTRICAL 220-240 VAC 50Hz 37A

TOTAL JETS: 71



















0

.485™

6-7 Seats

DIMENSIONS231 cm x 231 cm x 95/110 H cm

DRY WEIGHT 415 kg

TOTAL FILLED WEIGHT

2.452 kg

AVERAGE SPA VOLUME 1.647 | ELECTRICAL 220-240VAC 50Hz 30A

TOTAL JETS: 49

















DIMENSIONS 231 cm x 231 cm x 95/110 H cm

DRY WEIGHT 419.5 kg

TOTAL FILLED WEIGHT 2.444 kg

AVERAGE SPA VOLUME 1.666 |

ELECTRICAL 220-240VAC 50Hz 30A

TOTAL JETS: 55

















-445[™]

6 Seats

DIMENSIONS

213 cm x 213 cm x 95/110H cm

DRY WEIGHT

388 kg

TOTAL FILLED WEIGHT

 $2.052\ kg$ **AVERAGE SPA VOLUME**

1.438 I **ELECTRICAL**

220-240VAC 50Hz 30A **TOTAL JETS: 45**

















435™



5-6 Seats

DIMENSIONS

213 cm x 213 cm x 95/110 H cm

DRY WEIGHT

373 kg

TOTAL FILLED WEIGHT 2.037 kg

AVERAGE SPA VOLUME

1.363 I

ELECTRICAL 220-240 VAC 50Hz 30A

TOTAL JETS: 47

















4-5 Seats

DIMENSIONS

193 cm \times 221 cm \times 86/101 H cm

DRY WEIGHT

352 kg **TOTAL FILLED WEIGHT**

1.941 kg **AVERAGE SPA VOLUME**

1.211 I

ELECTRICAL 220-240 VAC 50Hz 30A

TOTAL JETS: 35

















Platinum



Porcelain



Silver Pearl



PROFINISH™ PANEL



Brushed Grey



Modern Hardwood Smoked Ebony









Jacvzzi

J-495th





The largest spa in the Jacuzzi $^{\rm @}$ range with 9 hydromassage seats. Ideal for use when socialising or having fun with family or friends, it features a special invigorating massage function. For a very relaxing experience with all the benefits of music and colour therapy functions.



231 cm














WATERFALL

MULTICOLOR

TOTAL POWERPRO® JETS:	71
DRY WEIGHT:	495 kg
TOTAL FILLED WEIGHT:	3.030 kg
ELECTRICAL REQUIREMENTS:	220-240VAC 50Hz 37A
COLOURS & FINISHES:	page 114 - 117



95/110 cm







SmartTub^{*}

The J-485™ offers a complete hydro-massage as well as a brand-new design. With open seats of different heights, the J-485™ spa offers support from neck to toe with a specifically designed dome providing a foot massage.











REVERSIBLE CONTROLS







WATERFALL

MULTICOLOR

TOTAL POWERPRO® JETS:	49
DRY WEIGHT:	415 kg
TOTAL FILLED WEIGHT:	2.421 kg
ELECTRICAL REQUIREMENTS:	220-240VAC 50Hz 30A
COLOURS & FINISHES:	page 114 - 117







Jacuzzi.)

J-475[™]





The J-475TM is the spa designed to offer the most intense hydro-massage experiences. Thanks to the Jacuzzi[®] collection's wide variety of PowerPro[®] jets and a lounge seat that allows for full body immersion, the J-475TM ensures a particularly relaxing experience thanks also to unique details such as the illuminated waterfall.



95/110 cm





CLEARRAY ACTIVE OXYGEN™

REVERSIBLE CONTROLS







WATERFALL

MULTICOLOR

STEREC SYSTEM

TOTAL POWERPRO® JETS:	55
DRY WEIGHT:	419.5 kg
TOTAL FILLED WEIGHT:	2.444 kg
ELECTRICAL REQUIREMENTS:	220-240VAC 50Hz 30A
COLOURS & FINISHES:	page 114 - 117





x5-6 J-445 **** collections of the collections o





The youngest of the J-400 $^{\scriptscriptstyle{\text{TM}}}$ collection stands out for its new design and attention to detail. J-445[™] benefits from a new heat management system for optimal efficiency and energy savings.





95/110 cm







REVERSIBLE CONTROLS







WATERFALL

MULTICOLOR

BTOTAL POWERPRO® JETS:	45
DRY WEIGHT:	388 kg
TOTAL FILLED WEIGHT:	2.052 kg
ELECTRICAL REQUIREMENTS:	220-240VAC 50Hz 30A
COLOURS & FINISHES:	page 114 - 117















The new $J-400^{\mathsf{TM}}$ spa with lounge oozes perfection in every detail: it boasts a backlit waterfall and integrated cup holders, adjustable pillows and a multi-directional control panel, corner courtesy lights and easy inspection.



95/110 cm







CLEARRAY ACTIVE OXYGEN™ REVERSIBLE CONTROLS







WATERFALL

MULTICOLOR

TOTAL POWERPRO® JETS:	47
DRY WEIGHT:	373 kg
TOTAL FILLED WEIGHT:	2.037 kg
ELECTRICAL REQUIREMENTS:	220-240VAC 50Hz 30A
COLOURS & FINISHES:	page 114 - 117





x4-5 J-425 Market than t





SmartTub^{*}

The hot tub most compact than the J-400 $^{\text{TM}}$ collection, designed to go through double doors or into your garden building, an ideal solution for indoor or outdoor installations.



86/101 cm

Jacvzzi







REVERSIBLE CONTROLS







WATERFALL

MULTICOLOR

TOTAL POWERPRO® JETS:	35
DRY WEIGHT:	352 kg
TOTAL FILLED WEIGHT:	1.941 kg
ELECTRICAL REQUIREMENTS:	220-240VAC 50Hz 30A
COLOURS & FINISHES:	page 114 - 117

















J-300th

FEATURES:

- PowerPro[®] Jets
- Specialty PowerPro® BX and FX-L Jets
- HydroSoothe[™] Massage Pillow and comfortable headrests
- Illuminated Control
- 4-Stage Filtration System
- ProStream[™] Circulation Pump
- Propolymer[™] Foundation
- Tool-Free Cabinet
- Water Rainbow[®] Waterfall
- ProLite[™] Led Lighting
- Exterior Lights
- ProFinish™ Cabinetry
- Illuminated Cup Holders
- CLEARRAY Active Oxygen[™]
 Low output ozone generator + UV-C
- ProLast[™] covers

OPTIONAL FEATURES:

- SmartTub™ Compatible
- DILLENA (A) (F® C+----
 - Standard Speakers
 - Sub-Woofer



IN J-385™, J-365™ AND J-345™ FOOT DOME WITH EXCLUSIVE IX JET LIGHTING

- The J-300[™] reflexology experience comes in a variety of forms from full to multiple half foot dome modules that provide an advanced foot massage.
- Positioned centrally in the footwell so that multiple users can benefit from this hydrotherapy massage feature no matter where you are sitting in the hot tub.
- This massage capability is ideal to help you unwind after a long day at work, a heavy workout or prolonged time on your feet.



HYDROSOOTHE™ MASSAGE PILLOW

- A waterfall which acts as a soothing water feature and as a relaxing head and neck massage to help unwind after a long day.
- Two large rotational jets integrated into the Hydrosoothe[™] Massage Pillow for a focused back massage designed to release and sooth aches and pains
- The ProLite[™] chromotherapy lighting allows you to set the scene and create an ambiance tailored to your needs or occasion.



J-375[™], J-355[™], J-335[™] AND J-315[™] FULL BODY MASSAGE LOUNGER

- The J-300[™] lounger combines all the technology of the Jacuzzi[®]
 PowerPro[®] jet offering giving you a full body massage from head to
 toe.
- A fully immersive experience with focused and deep tissue massage jets for your back and hips to softer less vigorous jet options for the back of your legs and feet.
- The lounger combined with speciality PowerPro® BX and FX-L Jets exclusive to the collection offer a more advanced lower back and leg massage perfect for recovery after a long day.







J-500[™], J-400[™] AND J-300[™]

















POWERPRO® JETS COLLECTION KEY



-385™

6-7 Seats

DIMENSIONS 231 cm x 231 cm x 95 H cm

DRY WEIGHT 386 kg

TOTAL FILLED WEIGHT 2.618 kg

AVERAGE SPA VOLUME

ELECTRICAL 220-240 VAC 50Hz 29A

TOTAL JETS: 51









J-345[™]

6-7 Seats

DIMENSIONS

214 cm × 214 cm × 91 H cm

DRY WEIGHT 352 kg

TOTAL FILLED WEIGHT 2.036 kg

AVERAGE SPA VOLUME 1.306 |

ELECTRICAL 220-240VAC 50Hz 29A TOTAL JETS: 41





TM -375



5-6 Seats

DIMENSIONS 231 cm x 231 cm x 95 H cm

DRY WEIGHT 376 kg

TOTAL FILLED WEIGHT 2.571 kg

AVERAGE SPA VOLUME 1.685 |

ELECTRICAL 220-240VAC 50Hz 29A

TOTAL JETS: 52







-335



5-6 Seats

DIMENSIONS 214 cm x 214 cm x 91 H cm

DRY WEIGHT 347 kg

TOTAL FILLED WEIGHT 2.125 kg

AVERAGE SPA VOLUME 1.325 |

ELECTRICAL 220-240 VAC 50Hz 29A TOTAL JETS: 42





-365™

6-7 Seats

DIMENSIONS 231 cm x 214 cm x 95 H cm DRY WEIGHT

365 kg TOTAL FILLED WEIGHT

2.257 kg AVERAGE SPA VOLUME 1.495 I

ELECTRICAL 220-240VAC 50Hz 29A







4-5 Seats

DIMENSIONS 193 cm x 213 cm x 85 H cm

DRY WEIGHT 281 kg

TOTAL FILLED WEIGHT 1.983 kg

AVERAGE SPA VOLUME 1.268 I

ELECTRICAL 220-240VAC 50Hz 22A **TOTAL JETS: 23**





-355™



5-6 Seats

DIMENSIONS

231 cm x 214 cm x 95 H cm

DRY WEIGHT 369 kg

TOTAL FILLED WEIGHT 1.855 kg

AVERAGE SPA VOLUME 1.363 I

ELECTRICAL 220-240VAC 50Hz 29A

TOTAL JETS: 44











2-3 Seats

DIMENSIONS

193 cm x 168 cm x 81 H cm

DRY WEIGHT 241 kg

TOTAL FILLED WEIGHT 1.300 kg

AVERAGE SPA VOLUME 795 |

ELECTRICAL 220-240VAC 50Hz 22A









SHELL COLORS



Porcelain



 ${\sf Midnight}$

PROFINISH™ PANELS







PROLAST™ COVER



Black



x6-7 J-385[™]



The largest all seater hydrotherapy hot tub in the J-300 $^{\text{TM}}$ collection. Great for socialising with all your friends and family.







PILLOW







WATERFALL

MULTICOLOR

TOTAL POWERPRO® JETS:	51
DRY WEIGHT:	386 kg
TOTAL FILLED WEIGHT:	2.618 kg
ELECTRICAL REQUIREMENTS:	220-240VAC 50Hz 29A
COLOURS & FINISHES:	page 114 - 117









J-375th



Our largest hot tub in the J-300TM collection complete with a lounger offering you a varied and fully immersive bathing experience ideal for a large family or for socialising with groups of friends.





95 cm





CLEARRAY ACTIVE OXYGEN^T

HYDROSOOTHE™ PILLOW







WATERFALL

MULTICOLOR

STEREC SYSTEM

TOTAL POWERPRO® JETS:	52
DRY WEIGHT:	376 kg
TOTAL FILLED WEIGHT:	2.571 kg
ELECTRICAL REQUIREMENTS:	220-240VAC 50Hz 29A
COLOURS & FINISHES:	page 114 - 117







x6-7 J-365™ 💥



A mid-sized spacious all seater social hot tub. The increased height gives more options for taller adults but doesn't forget about the rest of the family with a seat for everyone.









HYDROSOOTHE™ PILLOW







WATERFALL

MULTICOLOR

TOTAL POWERPRO® JETS:	46
DRY WEIGHT:	365 kg
TOTAL FILLED WEIGHT:	2.257 kg
ELECTRICAL REQUIREMENTS:	220-240VAC 50Hz 29A
COLOURS & FINISHES:	page 114 - 117









J-355th



Jacuzzi

A mid-sized hot tub and the only product in our range to offer you two low height child seats great for young families.



95 cm





CLEARRAY ACTIVE OXYGEN™ HYDROSOOTHE™ PILLOW







WATERFALL

MULTICOLOR

STEREC

TOTAL POWERPRO® JETS:	44
DRY WEIGHT:	369 kg
TOTAL FILLED WEIGHT:	1.855 kg
ELECTRICAL REQUIREMENTS:	220-240VAC 50Hz 29A
COLOURS & FINISHES:	page 114 - 117







x5-6 J-345™ 🗱



An all seater social hot tub ideal for families and socialising including four hydrotherapy corner seats and a reflexology dome for your feet.









HYDROSOOTHE™ PILLOW







WATERFALL

MULTICOLOR

TOTAL POWERPRO® JETS:	41
DRY WEIGHT:	352 kg
TOTAL FILLED WEIGHT:	2.036 kg
ELECTRICAL REQUIREMENTS:	220-240VAC 50Hz 29A
COLOURS & FINISHES:	page 114 - 117











x4-5 J-335™



Ideal for families and comes with a variety of deep and shallow seats with an open plan foot well making this spa especially suitable for younger children.





91 cm





CLEARRAY ACTIVE OXYGEN™

PILLOW







WATERFALL

MULTICOLOR

STEREO SYSTEM

TOTAL POWERPRO® JETS:	42
DRY WEIGHT:	347 kg
TOTAL FILLED WEIGHT:	2.125 kg
ELECTRICAL REQUIREMENTS:	220-240VAC 50Hz 29A
COLOURS & FINISHES:	page 114 - 117







x4-5 J-325[™] **3**



A compact hot tub that will fit through most household double doors into a conservatory or garden building.









HYDROSOOTHE™ PILLOW







WATERFALL

MULTICOLOR

TOTAL POWERPRO® JETS:	23
DRY WEIGHT:	281 kg
TOTAL FILLED WEIGHT:	1.983 kg
ELECTRICAL REQUIREMENTS:	220-240VAC 50Hz 22A
COLOURS & FINISHES:	page 114 - 117













J-315TM

A compact 2 to 3 seater hot tub ideal for small spaces, patios, terraces and balconies. this hot tub is great for couples and offers all the luxuries and technology of the larger products in this collection.







CLEARRAY

HYDROSOOTHE™ PILLOW







WATERFALL

MULTICOLOR

STEREO SYSTEM

TOTAL POWERPRO® JETS:	23
DRY WEIGHT:	241 kg
TOTAL FILLED WEIGHT:	1.300 kg
ELECTRICAL REQUIREMENTS:	220-240VAC 50Hz 22A
COLOURS & FINISHES:	page 114 - 117





193 cm







$\overline{J\text{-}200}^{\text{TM}}$

FEATURES:

- Classic & ClassicPro[™] Jets
- CLEARRAY Active Oxygen™
- 2-Stage Filtration System
- Comfortable Headrests
- Built-In Drink Holders
- Illuminated Waterfall
- Multi-Colored Lighting
- Covers ProLast[™]



PERFORMANCE

- A complete hot tub experience, with tested positioning of jets
- Differentiated ergonomic seats with diversified configurations and jets to offer every user the ideal massage



DESIGN

- The utmost durability and efficiency, with a sturdy acrylic shell and complete insulation
- Features UV-resistant cabinet that stays beautiful longer



EASE OF USE

- Easy to use, with single control buttons
- Facilitates maintenance with top-loading filtration system





-280[™]

6-7 Seats

TOTAL JETS

DIMENSIONS 229 cm x 229 cm x 93 H cm

DRY WEIGHT

401 kg

TOTAL FILLED WEIGHT 2.558 kg

AVERAGE SPA VOLUME 1.741 |

ELECTRICAL 220VAC 50Hz 28A

-275 6 Seats

TOTAL JETS

DIMENSIONS 229 cm x 229 cm x 93 H cm

LOUNGE

DRY WEIGHT

366 kg

TOTAL FILLED WEIGHT 2.371 kg

AVERAGE SPA VOLUME 1.590 |

ELECTRICAL 220VAC 50Hz 28A



6-7 Seats

TOTAL JETS

DIMENSIONS

213 cm x 213 cm x 91 H cm DRY WEIGHT

375 kg TOTAL FILLED WEIGHT

2.153 kg

AVERAGE SPA VOLUME

ELECTRICAL 220VAC 50Hz 28A



-235



6 Seats

TOTAL JETS 35 ClassicPro

DIMENSIONS

213 cm x 213 cm x 91 H cm

DRY WEIGHT

326 kg

TOTAL FILLED WEIGHT 2.066 kg

AVERAGE SPA VOLUME 1.363 |

ELECTRICAL 220VAC 50Hz 28A



-225[™]

4-5 Seats

TOTAL JETS 23 Classic

DIMENSIONS

193 cm \times 213 cm \times 87 H cm

DRY WEIGHT 255 kg

TOTAL FILLED WEIGHT 1.914 kg

AVERAGE SPA VOLUME 1.340 |

ELECTRICAL 220VAC 50Hz 21A





2-3 Seats

TOTAL JETS

19 Classic

DIMENSIONS 193 cm \times 168 cm \times 81 H cm

DRY WEIGHT 223 kg

TOTAL FILLED WEIGHT 1.261 kg

AVERAGE SPA VOLUME 833 I

ELECTRICAL 220VAC 50Hz 21A

-210[™]

4 Seats

TOTAL JETS

19 Classic

DIMENSIONS Ø 198 cm x 91 H cm

DRY WEIGHT 239 kg

TOTAL FILLED WEIGHT

1.412 kg

AVERAGE SPA VOLUME 908 I

ELECTRICAL 220VAC 50Hz 21A

SHELL COLOR



Platinum

PANELS COLOR



Silverwood

Roasted chestnut

PROLAST™ **COVER**



Grey



x6-7 J-280[™]

(Jacvzzi,

229 cm

Complete relaxion is assured in the largest and deepest hot tub in the range.











2 FILTERING LEVELS




WATERFALL



TOTAL CLASSIC JETS:	44
DRY WEIGHT:	401 kg
TOTAL FILLED WEIGHT:	2.558 kg
ELECTRICAL REQUIREMENTS:	220 VAC 50Hz 28A
COLOURS & FINISHES:	page 114 - 117











Jacvzzi.

From fun times to serene retreats, the lounge and seat configuration are always inviting.











CLEARRAY ACTIVE OXYGEN™

2 FILTERING LEVELS

WATERFALL

TOTAL CLASSIC JETS:	44
DRY WEIGHT:	366 kg
TOTAL FILLED WEIGHT:	2.371 kg
ELECTRICAL REQUIREMENTS:	220 VAC 50Hz 28A
COLOURS & FINISHES:	page 114 - 117









Ideal for families of 6-7 people especially with older children or as a great social hot tub for adults.













 $\mathsf{ACTIVE}\ \mathsf{OXYGEN}^\mathsf{TM}$

2 FILTERING LEVELS

WATERFALL

TOTAL CLASSIC JETS:	35
DRY WEIGHT:	375 kg
TOTAL FILLED WEIGHT:	2.153 kg
ELECTRICAL REQUIREMENTS:	220 VAC 50Hz 28A
COLOURS & FINISHES:	page 114 - 117













x6 LOUNGE . ✓
J-235 TM

A family hot tub with a lounger for fun and relaxation.









CLEARRAY ACTIVE OXYGEN™








2 FILTERING LEVELS

TOTAL CLASSIC JETS:	35
DRY WEIGHT:	326 kg
TOTAL FILLED WEIGHT:	2.066 kg
ELECTRICAL REQUIREMENTS:	220 VAC 50Hz 28A
COLOURS & FINISHES:	page 114 - 117





x4-5 J-225™ 🚟



Ideal for patios or small spaces, this value model accommodates up to five adults and offers a pivot bench seat for flexibility and comfort.













2 FILTERING

WATERFALL

TOTAL CLASSIC JETS:	23
DRY WEIGHT:	255 kg
TOTAL FILLED WEIGHT:	1.914kg
ELECTRICAL REQUIREMENTS:	220 VAC 50Hz 21A
COLOURS & FINISHES:	page 114 - 117









J-215[™] 🔛

Jacuzzi

This value model is perfect for patios or small spaces, featuring a full-body lounge and side-by-side seating that accommodates up to three adults.



81 cm

 $\mathsf{ACTIVE}\ \mathsf{OXYGEN}^\mathsf{TM}$



LEVELS






WATERFALL

RGB LED LIGHTING

TOTAL CLASSIC JETS:	19
DRY WEIGHT:	223 kg
TOTAL FILLED WEIGHT:	1.261kg
ELECTRICAL REQUIREMENTS:	220 VAC 50Hz 21A
COLOURS & FINISHES:	page 114 - 117









J-210th

Jacuzzi

A compact space saving hot tub for 4 people ideal in small spaces, patios, balconies or terraces.









CLEARRAY ACTIVE OXYGEN™

2 FILTERIN LEVELS

RGB LED


TOTAL CLASSIC JETS:	19
DRY WEIGHT:	239 kg
TOTAL FILLED WEIGHT:	1.412 kg
ELECTRICAL REQUIREMENTS:	220 VAC 50Hz 21A
COLOURS & FINISHES:	page 114 - 117













DESIGN COLLECTION

FEATURES:

- PowerPro® Jets
- Blower (Profile, Santorini, Delos, Delfi, Unique, Alimia)
- Waterfall (Santorini, Delos, Delfi)
- Automatic water fill-up (Virtus, Profile)
- Back-lit touch controls
- Light System Multicolour
- CLEARRAY UV-C
- 2-stage filtration system
- Base in Propolymer™
- Insulation EcoShield (Virtus, Skylounge[®])
- ProVinyl Cover
- Built-in or freestanding installation

OPTIONAL FEATURES:

- Performance kit (Sand filter)
- Heat Exchanger
- Winter Pro Kit perimeter insulation



DESIGN MADE IN ITALY

- Elegant, minimalist and sophisticated, these hot tubs are designed to suit any environment. Each model is available with external panels in a variety of materials and colours in line with contemporary design trends.
- These hot tubs give the greatest possible freedom of installation: outdoors or indoors, above or in-ground, in any environment or situation.



ORIGINAL JACUZZI® HOT TUBS WITH INFINITY EFFECT

The Virtus and Profile models offer a spectacular infinity pool effect. On immersion, any excess water is collected in the integrated adjustment tanks via the outside grille and then returned to the tub, in order to maintain the ideal level at all times, just like a pool, with no need for top ups.



CARTRIDGE OR SAND FILTER

The Profile, Santorini, Delos, Delfi and Unique models are equipped with a cartridge filter but are also compatible with the Performance Kit sand filter that guarantees greater filtering efficiency and reduced maintenance. Virtus is the only free-standing hot tub model with integrated sand filter.







J-500[™], J-400[™] AND J-300[™]















POWERPRO® JETS COLLECTION KEY



Virtus



6-7 Seats

DIMENSIONS

250 cm x 215 cm x 93 H cm

DRY WEIGHT 410 kg

TOTAL FILLED WEIGHT 2.450 kg

AVERAGE SPA VOLUME 1.500 I

ELECTRICAL

220-240 V F+N 50Hz - 32A 380-415 V 3F+N 50 Hz - 16 A

TOTAL JETS: 50















Profile



5-6 Seats

DIMENSIONS 235 cm x 211 cm x 93 H cm 239 cm x 215 cm x 93 H cm

DRY WEIGHT

350 kg

TOTAL FILLED WEIGHT 2.460 kg

AVERAGE SPA VOLUME

ELECTRICAL 220-240 VAC 50/60Hz

TOTAL JETS: 45



+ 14 BLOWER









Santorini





DIMENSIONS

215 cm x 230 cm x 90 cm

DRY WEIGHT

300 kg

TOTAL FILLED WEIGHT 2.100 kg AVERAGE SPA VOLUME

ELECTRICAL 220-240 VAC 50/60Hz

TOTAL JETS: 43











220-240 VAC 50/60Hz

Delos 4 Seats

DIMENSIONS

DRY WEIGHT

250 kg

1.390 kg

ELECTRICAL

860 I

215 cm x 190 cm x 80 H cm

TOTAL FILLED WEIGHT

AVERAGE SPA VOLUME







LOUNGE



Delfi



4 Seats

DIMENSIONS

 $190 \text{ cm} \times 190 \text{ cm} \times 80 \text{ H cm}$

DRY WEIGHT 270 kg

TOTAL FILLED WEIGHT

1.440 kg AVERAGE SPA VOLUME

700 I ELECTRICAL 220-240 VAC 50/60Hz

TOTAL JETS: 26

+ 10 BLOWER















Skylounge[®] LOUNGE

4 Seats

DIMENSIONS 190 cm x 190 cm x 72/80 H cm

DRY WEIGHT

TOTAL FILLED WEIGHT

985 kg AVERAGE SPA VOLUME

600 I

ELECTRICAL 220-240VAC 50/60Hz

TOTAL JETS: 10





Unique 3 Seats





DIMENSIONS

 $190 \text{ cm} \times 150 \text{ cm} \times 80 \text{ H cm}$

DRY WEIGHT 240 kg

TOTAL FILLED WEIGHT

1.270 kg AVERAGE SPA VOLUME

630 I

ELECTRICAL 220-240 VAC 50/60Hz

TOTAL JETS: 24











LOUNGE SPA City

2 Seats

DIMENSIONS 150 cm x 160 cm x 75 cm

DRY WEIGHT

220 kg TOTAL FILLED WEIGHT

790 kg **AVERAGE SPA VOLUME**

470 I

ELECTRICAL 220-240 VAC 50/60Hz

TOTAL JETS: 20



PROVINYL COVER







Alimia 5 - 6 Seats

DIMENSIONS

 \emptyset 212 cm \times 90 H cm DRY WEIGHT

TOTAL FILLED WEIGHT

AVERAGE SPA VOLUME

1.370 I

ELECTRICAL 220-240 VAC 50/60Hz **TOTAL JETS: 40**

28 + 12 BLOWER

SHELL COLORS



Platinum *











Graphite 1





Teak only Profile



White Oak City™ Spa, Unique



Ice





71











Virtus

design Dodo Arslan & Jacuzzi® Design

Dedicated not only to the hospitality world, Virtus is the ideal hot tub for sharing a moment of well-being, having fun together and freeing the mind. The seven slanted seats and increasing depth make for a targeted and complete hydro-massage to suit everybody. The infinity edge and auto-adjustment system allow the water to be kept at the ideal level, with no need for top ups.

NB. Water and drainage connection required.









INFINITY SPA







SAND FILTER QUICK DRAIN® MULTICOLOR

TOTAL POWERPRO® JETS:	50
DRY WEIGHT:	410 kg
TOTAL FILLED WEIGHT:	2.450 kg
ELECTRICAL REQUIREMENTS:	220-240 V F+N 50Hz - 32A 380-415 V 3F+N 50 Hz - 16 A
COLOURS & FINISHES:	page 114 - 117









Jacvzzi

Profile design Jacuzzi® Design

An infinity swimming pool effect with automatic water levelling technology, which refills the hot tub when water is lost through use and evaporation, a truly unique and beautiful design.

 $\ensuremath{\textbf{NB.}}$ Water and drainage connection required.









INFINITY SPA



2 FILTERING LEVELS



MULTICOLOR

TOTAL POWERPRO® JETS:	31 Idro + 14 blower
DRY WEIGHT:	350 kg
TOTAL FILLED WEIGHT:	2.460 kg
ELECTRICAL REQUIREMENTS:	220-240 VAC 50/60Hz
COLOURS & FINISHES:	page 114 - 117











Santorini design Kaluderovic & Condini

The only hot tub in the range with a double lounge, wide support ledge and large headrests in soft material for greater comfort.











2 FILTERING LEVELS

WATERFALL

MULTICOLOR

TOTAL POWERPRO® JETS:	29 Idro + 14 blower
DRY WEIGHT:	300 kg
TOTAL FILLED WEIGHT:	2.100 kg
ELECTRICAL REQUIREMENTS:	220-240 VAC 50/60Hz
COLOURS & FINISHES:	page 114 - 117











Delos

design Kaluderovic & Condini

Contemporary minimalist design with a wider rim for easy access combined with comfortable headrests and a large corner cushion that can be used as a seat. The reduced height facilitates access and installation of the spa in the home.











CLEARRAY UV-C SYSTEM

2 FILTERING LEVELS

WATERFALL

MULTICOLOR

TOTAL POWERPRO® JETS:	16 Idro + 10 blower
DRY WEIGHT:	250 kg
TOTAL FILLED WEIGHT:	1.390 kg
ELECTRICAL REQUIREMENTS:	220-240 VAC 50/60Hz
COLOURS & FINISHES:	page 114 - 117













design Kaluderovic & Condini

Ideal for small spaces, patios, terraces and balconies — whilst still delivering a perfect blend of contemporary design and comfort. A small spa, versatile in seating and with low height that facilitates access and installation in the home.













2 FILTERING LEVELS

WATERFALL

MULTICOLOR

TOTAL POWERPRO® JETS:	16 Idro + 10 blower
DRY WEIGHT:	270 kg
TOTAL FILLED WEIGHT:	1.440 kg
ELECTRICAL REQUIREMENTS:	220-240 VAC 50/60Hz
COLOURS & FINISHES:	page 114 - 117













skylounge[®]

design Kaluderovic & Condini

Designed especially for smaller spaces, Skylounge® can accommodate up to four people and is characterized by a soft shape with raised edge: complete with comfortable headrests. The raised floor offers two depths, with PowerPro® jets that target different parts of the body.













1 FILTERING LEVELS

MULTICOLOR

TOTAL POWERPRO® JETS:	10
DRY WEIGHT:	220 kg
TOTAL FILLED WEIGHT:	985 kg
ELECTRICAL REQUIREMENTS:	220-240VAC 50/60Hz
COLOURS & FINISHES:	page 114 - 117











Unique

design Carlo Urbinat

Designed for contained spaces, Unique adapts to any environment with its minimalist style, while its reduced height facilities both access and installation. this hot tub offers side-by-side bathing and is ideal for couples — perfect for small patios, terraces or balconies.









UV-C SYSTEM

2 FILTERING

MULTICOLOR

TOTAL POWERPRO® JETS:	14
DRY WEIGHT:	240 kg
TOTAL FILLED WEIGHT:	1.270 kg
ELECTRICAL REQUIREMENTS:	220-240 VAC 50/60Hz
COLOURS & FINISHES:	page 114 - 117













design Kaluderovic & Condini



x2 80 cm City SPA

For when functionality needs to fit a compact environment and is ideal for couples.











WATERFALL

MULTICOLOR

TOTAL POWERPRO® JETS:	20
DRY WEIGHT:	220 kg
TOTAL FILLED WEIGHT:	790 kg
ELECTRICAL REQUIREMENTS:	220-240 VAC 50/60Hz
COLOURS & FINISHES:	page 114 - 117











design |acuzzi® Design

A large circular hot tub with an encompassed hydrotherapy solution ideal for couples and small families. Five separate hydro-massage seats, air flow adjustment, a broad base, and a practical integrated step to facilitate access to the tub, in addition to integrated handles.










MULTICOLOR

TOTAL POWERPRO® JETS:	28 Idro + 12 Blower
DRY WEIGHT:	290 kg
TOTAL FILLED WEIGHT:	1.940 kg
ELECTRICAL REQUIREMENTS:	220-240 VAC 50/60Hz
COLOURS & FINISHES:	page 114 - 117









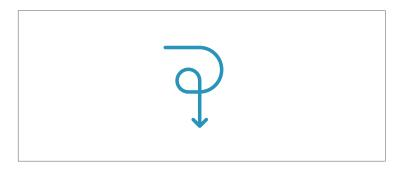
LODGE+ COLLECTION

FEATURES:

- Classic Jets
- Back-lit touch control
- LED control panel
- Underwater LED multicolor light
- CLEARRAY UV-C
- Cartridge or sand filtering system
- Base in Propolymer[™]
- Eco Shield insulation
- Insulating cover ProVinyl
- Built-in or freestanding installation

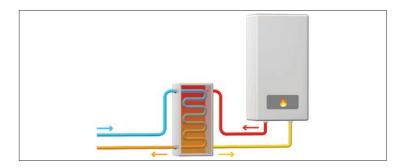
OPTIONAL FEATURES:

- Sand Filtration
- Marine Kit
- Heat Plus
- Heat Exchanger



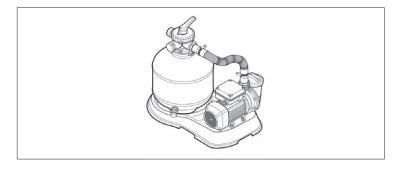
COMPLETE & QUICK DRAIN®

- All the water is emptied out of the spa through a drain located in the base. This prevents stagnant water and allows you to thoroughly clean the hot tub during change overs for your next guests.
- The Quick Drain® device reduces drain times by up to 50% compared to standard hose pipes or submersible pumps.



HEATER OR HEAT EXCHANGER

- The Lodge range can be fitted with an upgraded electric heater or a heat exchanger, which is an inexpensive, green solution that exploits the heat produced by your facility's heating system or by renewable sources. To shorten heating time even further you can use the heat plus option in addition to the standard heater.
- For an even greener, more efficient and cost-effective choice this range can also be fitted with an Eco Heat pump that transfers ambient heat to the water.



SAND FILTRATION (OPTIONAL)

 Optional sand filtration gives long standing assurance of hygiene and cleanliness because it traps the impurities in the water. It is easy to remove, must be cleaned on a regular basis and replaced when necessary.

CLASSIC STAINLESS STEEL JETS



Lodge+ L



DIMENSIONS

223 cm x 211 cm x 90 H cm

DRY WEIGHT 348 kg

TOTAL FILLED WEIGHT 2.168 kg

AVERAGE SPA VOLUME 1.420 |

ELECTRICAL 220-240 VAC 50/60Hz

TOTAL JETS: 38











Lodge+ M

4-5 Seats

DIMENSIONS

200 cm x 185 cm x 90 H cm

DRY WEIGHT 260 kg

TOTAL FILLED WEIGHT

1.360 kg

AVERAGE SPA VOLUME 880 |

ELECTRICAL 220-240 VAC 50/60Hz

TOTAL JETS: 32











Lodge+ S



2-3 Seats

DIMENSIONS 185 cm x 165 cm x 90 H cm

DRY WEIGHT 245 kg

TOTAL FILLED WEIGHT 1.195 kg

AVERAGE SPA VOLUME

ELECTRICAL 220-240 VAC 50/60Hz

TOTAL JETS: 26







5 3 8 + 10 BLOWER

SHELL COLORS



Platinum

PANELS



Silverwood



Roasted chestnut

PROVINYL COVER



Grey





Jacvzzi

x5-6 Louride y

5 seats provide a comfortable place for your guests to sit and relax whilst an additional lounge seat allows another guest to fully immerse themselves in the water, Lodge L is ideal for larger holiday homes.









QUICK DRAIN® MULTICOLOR

TOTAL CLASSIC JETS:	24 Idro + 14 Blower
DRY WEIGHT:	348 kg
TOTAL FILLED WEIGHT:	2.168 kg
ELECTRICAL REQUIREMENTS:	220-240 VAC 50/60 Hz
COLOURS & FINISHES:	page 114 - 117









x4-5 Lodge+ M

With seating for 4 to 5 people, Lodge M is an ideal addition to any medium sized holiday home and features ergonomic seating, which provides a comfortable place for your guests to sit.



200 cm







QUICK DRAIN® MULTICOLOR

TOTAL CLASSIC JETS:	20 Idro + 12 Blower
DRY WEIGHT:	260 kg
TOTAL FILLED WEIGHT:	1.360 kg
ELECTRICAL REQUIREMENTS:	220-240 VAC 50/60 Hz
COLOURS & FINISHES:	page 114 - 117









Jacvzzi

x2-3 LOUNGE S

Ideal for smaller holiday homes, Lodge S provides seating for 2 to 3 adults.

2 ergonomic seats allows your guests to sit in comfort whilst a third lounge seat provides a place for another guest to fully immerse their body.











QUICK DRAIN® MULTICOLOR

TOTAL CLASSIC JETS:	16 Idro + 10 Blower
DRY WEIGHT:	245 kg
TOTAL FILLED WEIGHT:	1.195 kg
ELECTRICAL REQUIREMENTS:	220-240 VAC 50/60 Hz
COLOURS & FINISHES:	page 114 - 117











PROFESSIONAL COLLECTION

FEATURES:

- PowerPro® Jets
- Blower (except Virtus)
- Premium LED Lighting
- Automatic water fill-up
- Ouick drain
- ProVinyl Insulated Cover
- Built-in installation

OPTIONAL FEATURES:

- Compensation tank
- Spa Pack Single-phas whitout or with heater 3 kW or whit Exchanger
- Spa Pack three-phase whitout or with heater 12 kW or whit Exchanger
- Ozone generator
- Booster kit: professional water analysis and control system.



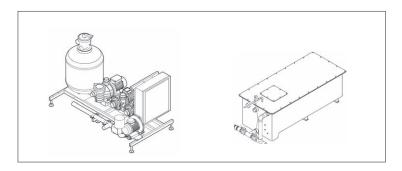
OVERFLOW RIM & AUTOMATIC WATER FILL

• A distinctive feature of the Professional range is the 15° angled overflow gird around the surface of the hot tub. It collects surface water, which overflows through the grid to a compensation tank. The water is then moved through a filtration system, cleaned and pumped back into the base of the hot tub to be re-used. Thanks to the slant of the grid the water remains at spa deck level even if there is a rocking motion, so they can be installed on yachts and ships.



IN-GROUND INSTALLATION

• Different to a domestic hot tub, installation is in-ground and involves installing a separate spa-pack and compensation tank to allow water to continuously move through a quartz sand filter where it is cleaned before flowing back into the tub for re-use.



SAND FILTER (SPA-PACK) & COMPENSATION TANK

The professional spa pack includes:

- Sand Filter (sand included)
- Set of pumps (hydromassage, circulation and blower compressor)
- With or without heating (electric heater or heat exchanger)
- Control system
- Compensation tank is available in a standard or low height.







J-500[™], J-400[™] AND J-300[™]















POWERPRO® JETS COLLECTION KEY



Virtus Pro



6 - 7 Seats

DIMENSIONS 250 cm x 215 cm x 93 H cm

DRY WEIGHT 360 kg

TOTAL FILLED WEIGHT

2.400 kg

AVERAGE SPA VOLUME 1.500 |

ELECTRICAL 220-240 V F+N 50Hz - 32A 380-415 V 3F+N 50 Hz - 16 A

TOTAL JETS: 50















Enjoy Pro





DIMENSIONS

 $250~\text{cm} \times 250~\text{cm} \times 98~\text{H}~\text{cm}$

DRY WEIGHT 250 kg

TOTAL FILLED WEIGHT 2.350 kg

AVERAGE SPA VOLUME

1.700 I ELECTRICAL EU: 380/415V 3F+N

220/240V F+N **TOTAL JETS: 53**

+ 15 BLOWER













Virginia Pro



6 - 7 Seats

DIMENSIONS

257 cm x 219 cm x 98 H cm

DRY WEIGHT 250 kg

TOTAL FILLED WEIGHT

2.350 kg

AVERAGE SPA VOLUME 1.700 |

ELECTRICAL EU: 380/415V 3F+N 220/240V F+N

TOTAL JETS: 50











Sienna Pro

7 - 8 Seats

DIMENSIONS 257 cm × 219 cm × 98 cm

DRY WEIGHT

200 kg

TOTAL FILLED WEIGHT

1.960 kg

AVERAGE SPA VOLUME 1.430 |

ELECTRICAL

EU: 380/415V 3F+N 220/240V F+N **TOTAL JETS: 46**











6 - 7 Seats

DIMENSIONS Ø 237 cm x 98 H cm

DRY WEIGHT

180 kg

TOTAL FILLED WEIGHT

1.840 kg

AVERAGE SPA VOLUME 1.350 I

ELECTRICAL

EU: 380/415V 3F+N 220/240V F+N

TOTAL JETS: 44









+ 16 BLOWER

SHELL COLORS



Porcelain



PROVINYL COVER

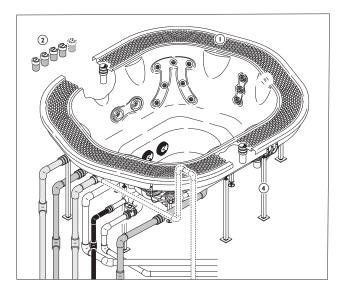




SPA-PACK

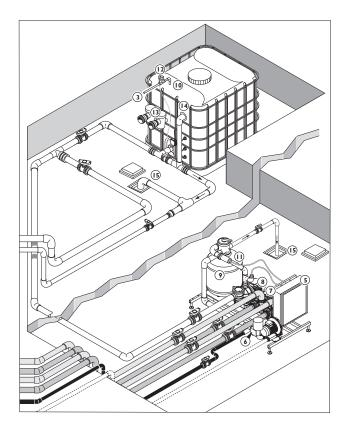
The Professional hot tubs baths are also distinguished by the very low noise level of the system. the Jacuzzi® technicians have in fact designed the set of pumps, the water heating system consisting of the electric heater and of the heatexchangers, the compressors for the blowers and an optional ozonizer (indispensable to further increase water quality) in an independent technical compartment (Spa-Pack) that can positioned at a distance of up to 6 metres.

Thanks to superior quality filtering, the quartz sand filter makes these hot tubs ideal for professional use. the filtered water flows back to the hot tub through the ground drainage point: this method, as well as offering the visual effect of an "underwater fountain", sends the particles deposited at the bottom of the hot tub into circulation making them more likely to be captured by the jets that send the water to the filter. Although it is technically complex, the system is easy to manage even by home users by means of pneumatically controlled buttons.



Spa and piping system

- 1 Overflow channel with grid
- 2 Pneumatic buttons
- 3 Connections to plumbing
- 4 Perimeter metal supports



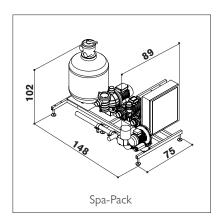
Spa-Pack

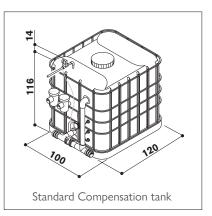
- 5 Electric wiring box
- 6 Optional:
- 6a Heater (12 kW)
- 6b Heat exchanger
- 7 Hydromassage pumps (2+2 hp)
- 8 Filtering pump
- 9 Filtro a sabbia quarzifera
- 10 Safety switch
- 11 Temperature sensor

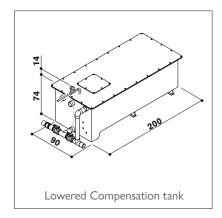
Compensation tank

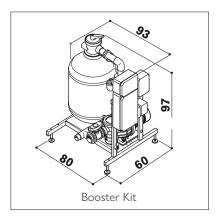
- 12 Water loading/filling solenoid valve (3/4")
- 13 Pre-filters
- 14 Overflow
- 15 Ground drainage points



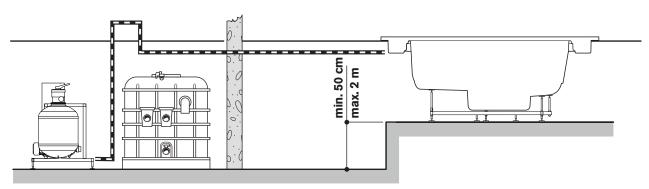




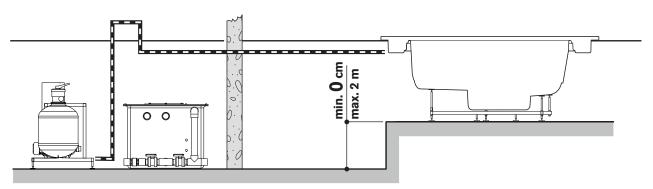




Booster Kit
Professional water analysis and control system. A completely automated system for disinfection and PH control with additional filtering section and downloadable reports.



Spa-Pack + Standard Compensation tank



Spa-Pack + Lowered Compensation tank







Virtus Pro

design Dodo Arslan e Jacuzzi® Design

Inspired by the Nautilus seashell, the shell appears to be molded by water and it has a spiral shape that guarantees a quick and complete draining when emptied, avoiding stagnation.











SAND FILTER


LOW NOISE

MULTICOLOR QUICK DRAIN®

TOTAL POWERPRO® JETS:	50
DRY WEIGHT:	360 kg
TOTAL FILLED WEIGHT:	2.400 kg
ELECTRICAL REQUIREMENTS:	220-240 V F+N 50Hz - 32A 380-415 V 3F+N 50 Hz - 16 A
COLOURS & FINISHES:	page. 110 - 111



215 cn









Enjoy Pro

design Kaluderovic & Condini

A large spa designed for use in public areas within hotels, swimming pools and wellness environments. Complete with a lounger this spa really offers your guests a full wellness journey.



250 cm









SAND FILTER

LOW NOISE

MULTICOLOR

QUICK DRAIN®

TOTAL POWERPRO® JETS:	38 Idro + 15 Blower
DRY WEIGHT:	250 kg
TOTAL FILLED WEIGHT:	2.350 kg
ELECTRICAL REQUIREMENTS:	EU: 380/415 3F+N 220/240V F+N
COLOURS & FINISHES:	page 114 - 117











Virginia Pro

A large commercial spa ideal for installation in public wellness environments. The practical corner entry steps ensure a safe, considerate and unobtrusive bathing experience.



257 cm









SAND FILTER

LOW NOISE

MULTICOLOR

QUICK DRAIN

TOTAL POWERPRO® JETS:	34 Idro + 16 Blower
DRY WEIGHT:	250 kg
TOTAL FILLED WEIGHT:	2.350 kg
ELECTRICAL REQUIREMENTS:	EU: 380/415 3F+N 220/240V F+N
COLOURS & FINISHES:	page 114 - 117



Minor Lance





Sienna Pro

Our largest all seater commercial spa, designed for use in public environments and ideal for large groups. Spacious and comfortable this spa allows multiple users to relax and enjoy what a true spa experience should be.



CM









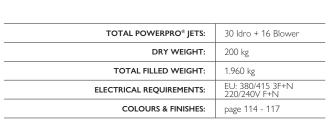


SAND FILTER

LOW NOISE

MULTICOLOR

QUICK DRAIN®











Alimia Pro

The circular shape surpasses the concept of design. Roomy and comfortable, it is loved above all by those who consider physical wellness and intimacy of the same importance.



98 cm

Ø 238 cm











SAND FILTER LOW NOISE

MULTICOLOR QUICK DRAIN®


TOTAL POWERPRO® JETS:	28 Idro + 16 Blower
DRY WEIGHT:	180 kg
TOTAL FILLED WEIGHT:	1.840 kg
ELECTRICAL REQUIREMENTS:	EU: 380/415 3F+N 220/240V F+N
COLOURS & FINISHES:	page 114 - 117













SWIM SPA COLLECTION

DOTAZIONI:

- FORM Smart Swim Goggles (PowerPro™ and PowerActive™)
- ProFinish™ Cabinetry
- Swim Selector Control (PowerPro™)
- Control with display ProTouch[™] (PowerPro[™] e PowerActive[™])
- Control TP 600 (PowerPlay™)
- PowerPro® jets
- PowerPro[®] Swim PX jet (PowerPro[™])
- PowerPro® Swim AX jet (PowerActive™)
- PowerPro[®] Swim CX jet (PowerPlay™)
- SteadySwim™ Buoyancy Jet
- CLEARRAY Active Oxygen[™] Low output ozone generator + UV-C
- Quick drain System
- Soft Stride mat
- Illuminated Waterfall
- Light System LED Multicolour
- External corner lighting
- Adjustable headrests
- Status Indicator Light
- Auxiliary Heater By-Pass Loop

OPTIONAL FEATURES:

- With Rowing Kit (factory fitted)
- Stainless steel exercise (factory fitted)
- Aqua Fitness Package: dumbbells, paddles, gloves, noodle, resistance band, floating belt
- Insulating hard cover ProLast™
- Floating cover
- Rollaway cover
- Bracket for Rollaway cover
- Swim Spa stairs 5 steps



PERFORMANCE

The Powerpro® Swim PX jet is engineered to ensure water is flowing properly. The wide stream jet generates a smooth predictable current with no turbulence for an advanced swim experience.



DESIGN

Best for both swimming and Relaxing. Hips in shell stop reflective wave. The suctions jets are located at seated end to create conveyor belt effect for water flow.



FORM SMART SWIM GOGGLES

Smart swim goggles specifically calibrated for the Jacuzzi(R) PowerPro™ and PowerActive™ Swim Spas. Complete with optical display lens to view time, distance, stroke frequency and rhythm in real time. Compatible with GPS trace and heart rate measuring devices. The dedicated app allows users to customise training sessions, monitor the results and share them.



I-19 PowerPro™

DIMENSIONS 564 cm x 236 cm x 135 cm

USEFUL SWIMMING AREA

DRY WEIGHT:

TOTAL FILLED WEIGHT

AVERAGE SPA VOLUME

TOTAL JETS: 28 POWERPRO® JETS

PUMP 1: 3HP/2SPD/10/3A

PUMP 2: 3HP/2SPD/8.6/2.8A PUMP 3: 3HP/2SPD/8.6/2.8A

PUMP 4: 3HP/2SPD/8.6/2.8A



I-19 PowerActive™

4 Seats

DIMENSIONS

564 cm x 236 cm x 135 cm

USEFUL

DRY WEIGHT:

TOTAL FILLED WEIGHT

AVERAGE SPA VOLUME

TOTAL JETS: 28 POWERPRO® JETS

PUMP 1: 3HP/2SPD/10/3A PUMP 2: 4HP/1SPD/12.7A



J-16 PowerPro™

4 Seats

DIMENSIONS

472 cm x 236 cm x 135 cm

USEFUL 284 cm

DRY WEIGHT:

1.162 kg

TOTAL FILLED WEIGHT 8.800 kg

AVERAGE SPA VOLUME 7.638 |

TOTAL JETS: 28 POWERPRO® JETS

PUMP 1: 3HP/2SPD/10/3A PUMP 2: 3HP/2SPD/8.6/2.8A PUMP 3: 3HP/2SPD/8.6/2.8A

PUMP 4: 3HP/2SPD/8.6/2.8A

J-16 PowerActive™

4 Seats

DIMENSIONS

472 cm x 236 cm x 135 cm

USEFUL

DRY WEIGHT:

1.162 kg

TOTAL FILLED WEIGHT

8.800 kg

AVERAGE SPA VOLUME 7.638 |

TOTAL JETS: 28 POWERPRO® JETS

PUMP 1: 3HP/2SPD/10/3A PUMP 2: 4HP/1SPD/12.7A

PANEL PROFINISH™



J-13 PowerPlay™

8 Seats

DIMENSIONS

 $381 \text{ cm} \times 236 \text{ cm} \times 134 \text{ cm}$

USEFUL 244 cm

DRY WEIGHT: 981 kg

TOTAL FILLED WEIGHT 6.073 kg

AVERAGE SPA VOLUME

TOTAL JETS: 36 GETTI POWERPRO®

PUMP 1: 3HP/2SPD/10/3A PUMP 2: 3HP/2SPD/10/3A PUMP 3: 3HP/2SPD/10/3A

SHELL COLORS





Silver Pearl











COVER PROLAST™





ROLLAWAY®

Charcoal grey

105

Modern Hardwood Smoked Ebony Grey



J-19 PowerPro™

The Jacuzzi® Swim Spa is equipped with PowerPro® PX jets designed to generate a strong, regular counter-current, ideal for intensive training all year round.



















QUICK DRAIN® MULTICOLOR

GOGGLES

TOTAL POWERPRO® JETS:	28
USEFUL SWIMMING AREA:	376 cm
DRY WEIGHT:	1.374 kg
TOTAL FILLED WEIGHT:	10.412 kg
AVERAGE SPA VOLUME:	9.038
COLOURS & FINISHES:	page 114 - 117







J-19 PowerActive[™]

The Jacuzzi® Swim Spa PowerActive $^{\text{TM}}$ pool combines swimming, fitness and fun for the whole family, all year





236 cm















QUICK DRAIN® MULTICOLOR

GOGGLES

TOTAL POWERPRO® JETS:	28
USEFUL SWIMMING AREA:	376 cm
DRY WEIGHT:	1.374 kg
TOTAL FILLED WEIGHT:	10.412 kg
AVERAGE SPA VOLUME:	9.038
COLOURS & FINISHES:	page 114 - 117







J-16 PowerPro[™]

The Jacuzzi $^{\!\scriptscriptstyle \rm I\!R}$ Swim Spa PowerPro $^{\!\scriptscriptstyle \rm I\!R}$ pool offers optimum comfort for both swimming and water aerobics. Ideal for intensive training.
























QUICK DRAIN® MULTICOLOR

FORM GOGGLES

TOTAL POWERPRO® JETS:	28
USEFUL SWIMMING AREA:	284 cm
DRY WEIGHT:	1.162 kg
TOTAL FILLED WEIGHT:	8.799 kg
AVERAGE SPA VOLUME:	7.638
COLOURS & FINISHES:	page 114 - 117







J-16 PowerActive[™]

The $\,\text{Jacuzzi}^{\text{\tiny l}}\,$ Swim Spa PowerActive $^{\text{\tiny TM}}\,$ pool offers a continual and regular current for a complete swimming experience. Ideal entertainment for the whole family.









ACTIVE OXYGEN™









QUICK DRAIN® MULTICOLOR

FORM GOGGLES

TOTAL POWERPRO® JETS:	28
USEFUL SWIMMING AREA:	284 cm
DRY WEIGHT:	1.162 kg
TOTAL FILLED WEIGHT:	8.799 kg
AVERAGE SPA VOLUME:	7.638
COLOURS & FINISHES:	page 114 - 117









J-13 PowerPlay[™]

Jacuzzi $^{\text{\tiny \$}}$ Swim Spa PowerPlay $^{\text{\tiny TM}}$ is unique and offers two functions in one. As a Swim Spa, it is ideal for training in your home garden by being able to adapt to the smallest of spaces. As a Hot Tub, on the other hand, it is ideal for relaxing with family and friends, thanks to its large size and its ergonomic, comfortable eight seats.











ACTIVE OXYGEN™

MULTICOLOR

TOTAL POWERPRO® JETS:	36
USEFUL SWIMMING AREA:	244 cm
DRY WEIGHT:	981 kg
TOTAL FILLED WEIGHT:	6.073 kg
AVERAGE SPA VOLUME:	5.092
COLOURS & FINISHES:	page 114 - 117



236 cm









SHELL COLOUR

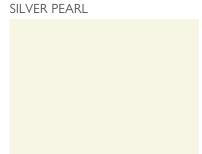
ACRYLIC

COLLECTION	Platinum	Porcelain	Silver pearl	Midnight	Cobalt
J-500™	X				
J-400™	X	X	X	X	
J-300 TM	X	X	X	×	
DESIGN	X*	X			X*
LODGE+	X	X			
PROFESSIONAL	×	X			X*
SWIM SPA	X	×	×		

^{*} Check on price list by model

Colour options may vary from country to country. Please check with local retailer.













CABINET COLOR				
	CURVALUX™	PROFINISH™		
COLLECTION	Silverwood	Brushed Grey	Modern Hardwood	Smoked Ebony
J-500™	X			
J-400 TM	×	×	×	×
J-300™	X	×	×	X
DESIGN	X*	×		
LODGE+	X	×		
PROFESSIONAL	X	×		
SWIM SPA	X	X	×	

^{*} Check on price list by model

CURVALUXTM

SILVERWOOD



PROFINISHTM

BRUSHED GREY



MODERN HARDWOOD



SMOKED EBONY



Colour options may vary from country to country. Please check with local retailer.



CABINET COLOR				
	SYNTHETIC WOOD			WOOD
COLLECTION	Silverwood	Roasted Chestnut	Graphite	Teak
DESIGN			X*	X*
LODGE+	×	×		
PROFESSIONAL			X*	X*

^{*} Check on price list by model


Synthetic wood



ROASTED CHESTNUT



GRAPHITE



Wood





TEAK - Profile



TEAK - Unique



Colour options may vary from country to country. Please check with local retailer.



CABINET COLOR					
	COMPOSITE-PVC		COMPOSITE-PVC OUTDOOR FABRIC		OR FABRIC
COLLECTION	White Oak	Grey Oak	Turquoise/White	Brown/White	
DESIGN	City™ Spa Unique	City [™] Spa Unique	Skylounge [®]	Skylounge [®]	

Colour options may vary from country to country. Please check with local retailer.

Composite-PVC

WHITE OAK



GREY OAK



Outdoor fabric

TURQUOISE/WHITE



BROWN/WHITE





COVER

Collection	J-500™ / J-400™ / J-300™ / J-200™ / SWIM SPA	DESIGN / PROFESSIONAL / LODGE+	
Typology	PROLAST™	PROVINYL	
Features	Premium outdoor cover - 25% lighter - Water resistant - Superior UV resistance properties. Engineered for durability from superior marine-grade material, Jacuzzi® PROLAST™ Covers are 25% lighter for easier handling and add a premium touch to your outdoor decor.	Premium outdoor cover Water resistant Superior UV resistance properties. Engineered for durability from superior marine-grade material, Jacuzzi® Covers are easy to handle and add a premium touch to your outdoor decor.	
Foam density	~ 24 Kg/m³	~ 24 Kg/m³	
Material	All-weather PROLAST™ Marine-grade fabric	Vinyl (PVC plasticized and polyester)	
Taper	~ 100 - 65 mm	~ 100 - 65 mm	
Cover handles	6 Exterior + 2 Interior	from 2 to 6 Exterior + 2 Interior	
Color	J-500 TM / J-400 TM / J-300 TM / J-200 TM	DESIGN / PROFESSIONAL	
	SWIM SPA BROWN	LODGE+ GREY	
	SWIM SPA		



ACCESSORIES

Your new Jacuzzi[®] hot tub and Swim spa is not complete without some essential accessories that help you adapt to your new hot tub lifestyle more easily. Customise your hot tub area and create an exclusive space that is practical but also exquisite in garden furniture design.







VERSASTEP™

COVER LIFTER HYDRAULIC ASSIST

COVER SWIM SPA





CUSTOMER SERVICE AND ON-GOING COMMITMENT

Showroom



When you have an idea of the hot tub model that will suit your needs, you can see the real thing at your nearest showroom. Our experienced sales force will then take you through the purchase process and in many instances give you're the opportunity to try out hot tubs in demonstration areas.

For more information on the technical features of the products, please consult the website www.jacuzzi.eu where you will find a list of authorised dealers you can contact.

Delivery



Once you have selected the hot tub you can arrange for it to be delivered. This part of the process involves us scoping out the fitting area, the location of your home and the logistics of bringing the tub to you.

Fitting



After the electrical work & level base have been completed, Jacuzzi® will send their expert fitter to connect the hot tub to its designated power source. They will then fill the tub to the right level and then demonstrate the correct way to use it.



Aftercare



With the hot tub installed and being used at your leisure, it's good to know that Jacuzzi® is always on hand to deal with any questions, offer tips and recommend the best ways to keep your unit running smoothly.

Warranty



All our hot tubs carry a standard 2 year warranty to provide you with superb peace of mind. the 2 year warranty is for EU countries only. For other markets please check with local retailer.

The descriptions and images of the products in this catalogue are only indicative and are not binding for the purposes of their use. Jacuzzi Europe reserves the right to make any changes to the products deemed appropriate at any time and without notice.

2017 Jacuzzi Hot Tubs. All rights reserved. Jacuzzi* is a registered trademark of jacuzzi* Inc. used with permission. All other brands, product names, company names, trade names, trademarks and service marks used are the property of their respective owners. Specifications may change without notice. Dimensions are approximate.



JACUZZI EUROPE S.p.A.

Direzione e Coordinamento Jacuzzi Brands, LLC. (USA) S.S. Pontebbana Km 97,200 33098 Valvasone Arzene (PN) Italia

Via Copernico 38 20125 Milano (Italia)

Tel. +39-0434-859111 Fax +39-0434-85278

www.jacuzzi.eu www.jacuzzi.it info@jacuzzi.eu