

COLLECTION LOUNGE BATHS



COLLECTION LOUNGE BATHS





- 04 The Lounge collection
- 06 Brand story
- 08 CHIC free-standing
- 12 DALMA centre wall left corner right corner
- 18 ANAFI free-standing
- 22 ESPRIT centre wall
- 26 SILBA centre wall left corner right corner
- 32 DESIRE free-standing
- 36 MOOREA free-standing

- 40 Accessories
- 41 Floor mounted tub tap assembly ARGA®
- MORPHOSIS
- 42 RAY
- 43 Headrest
- 44 Choose your bath
- 45 Pro Zone
- 46 Virtual experience



4




A new collection of bathtubs characterised by sophisticated, elegant shapes in several versions, allowing installation to suit individual requirements, adapting to every environment. More than just bathtubs, they are true complements for your personal well-being.

The collection is characterised by soft and essential lines, with shapes veiled by shadows and volumes that enhance the smooth and elegant profiles. Timeless creations in which design and functionality merge in silhouettes that are sometimes traditional and sometimes minimalist.

Every bathtub is designed to allow the correct immersion of the body and the greatest sensation of comfort.





BRAND STORY





1915 The Jacuzzi family departs Italy for the United States and transforms the aviation and agriculture industries.



1956

Introducing the spa: Candido Jacuzzi invented the J-300[®] pump, the first portable hydrotherapy device to be applied to a household bathtub



1968 ROMAN BATH the first whirlpool bath in the world.





AURA a new range of tubs that can be customised with wood, marble and other precious materials.



2008

AQUASOUL and AQUASYSTEM® Innovation transforms hydromassage into noiseless wellness while technology fully customises its functions.



2010

FRAME the shower that celebrates total wellness in a contemporary design frame: an authentic private spa with shiatsu hydromassage and steam bath options.



2012 TARGETPRO™ flow-rate, intensity,

direction, slant: hydromassage now offers unprecedented customisation heights.





1986 DESIGNER COLLECTION the first Jacuzzi® collection made entirely in Italy, from design to production.



1992 J-TWIN the first Jacuzzi® model to combine the comfort of a bath with the convenience of a shower.



1993 A SHIATSU MASSAGE IN WATER Jacuzzi® develops new, exclusive technology and launches the first shiatsu hydromassage system in a bath.



MORPHOSIS top design, top technology: launching of the first line designed by Pininfarina.





MUSE the art of a masterly Shiatsu massage paired with the formal elegance of a freestanding bath.



2019

ARGA® the ARGA® design is fluid and minimal to complement the gentle, soft and enveloping Swirlpool® bathing experience.



2020 XYZ^{*} the new Jacuzzi[®] shower system designed to fit every space.



2022

LOUNGE Collection Seven refined and elegant models in free-standing, corner and wall versions.





free-standing bathtub

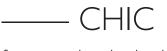


glossy white











OVAL FREE-STANDING BATH, FOR MODERN INSTALLATIONS IN SMALL SPACES.

Is the smallest free-standing bathtub in the Lounge range, perfect for timeless installations in settings where space is limited. Available in white gloss and satin versions, its oval shape makes it perfect for installation in small spaces. Its sinuous lines offer superior comfort for every position of the body, thanks to its dimensions which, although compact, still offer a generous capacity.

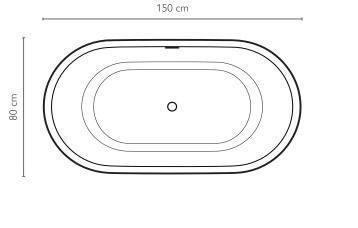
satin white



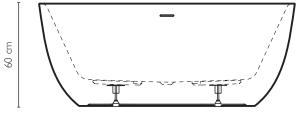
Jacuzz

CHIC free-standing bathtub









SPECIFICATIONS

 $150\times80\times60$ H cm

Net weight 40 kg

Water Volume 270 I

Maximum seat width 50 cm

MATERIAL

Acrylic

Steel frame

Reinforced tub, double wall structure

AVAILABLE COLOURS

Glossy white

Satin white

FEATURES

Over flow	√
Chromed click-clack waste	V
Siphon	√
Ajustable feet	1
Headrest	•
Floorstanding tapware	•



√ Standard • Optional



centre wall bathtub / left corner / right corner



centre wall - satin white





— LEARN MORE





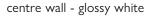
centre wall bathtub

CENTRE WALL OR CORNER BATHTUB, FOR A RELAXING EXPERIENCE IN SMALL CONTEXTS.

Jacuzz

is the bathtub with sinuous lines that offers surprising comfort even in the smallest of spaces. Available in left corner, right corner and centre wall versions, it comes in gloss or satin white finishes to offer a linear yet highly personal design, despite its small size. The internal seat maximises the space available and the upper edge offers practical storage surfaces. The lightness of acrylic, a

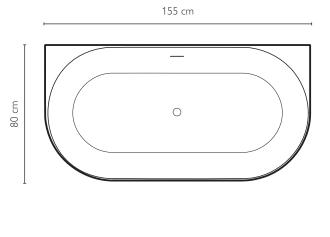
warm material which is pleasant to the touch, also allows for easy installation and reduces stress on the floor.

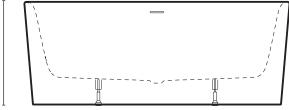




DALMA centre wall bathtub







60,5 cm

SPECIFICATIONS

 $155 \times 80 \times 60{,}5$ H cm

Net weight 42 kg

MATERIAL

Steel frame

Glossy white

Satin white

Acrylic

Water Volume 220 I

Maximum seat width 45 cm

Reinforced tub, double wall structure

AVAILABLE COLOURS



155 cm

FFATI	JRES
LULIC	

Over flow	√
Chromed click-clack waste	1
Siphon	√
Ajustable feet	1
Headrest	•
Floorstanding tapware	•

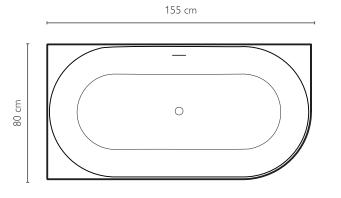


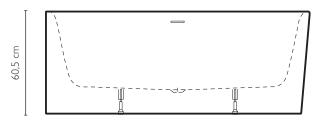
✔ Standard● Optional

— DALMA

left corner / right corner bathtub







left corner - satin white

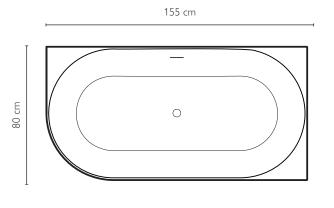


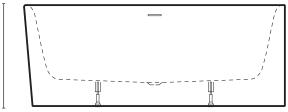
left corner



DALMA left corner / right corner bathtub









right corner

`	 	 	′
	<u> </u>	<u> </u>]

SPECIFICATIONS

60,5 cm

 $155 \times 80 \times 60{,}5$ H cm

Net weight 36 kg

Water Volume 220 I

Maximum seat width 45 cm

MATERIAL

Acrylic

Steel frame

Reinforced tub, double wall structure

AVAILABLE COLOURS

Glossy white

Satin white

FEATURES

Over flow	√
Chromed click-clack waste	√
Siphon	√
Ajustable feet	√
Headrest	•
Floorstanding tapware	•



√ Standard • Optional






satin white











MODERN FREE-STANDING BATHTUB, AN ISLAND OF RELAX IMMERSED IN DESIGN.

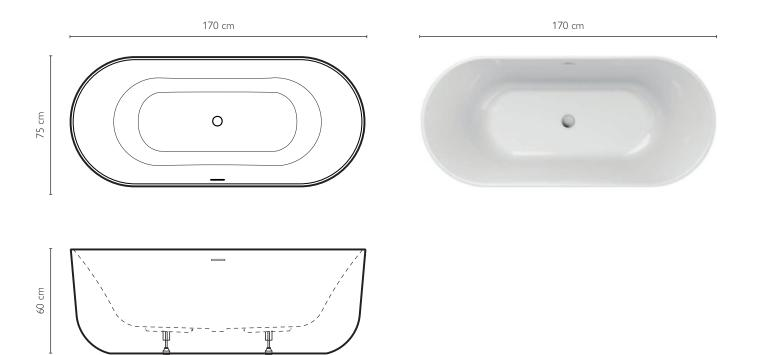
A subtle island of relaxation where you can take refuge and release all tension, thanks to the comfort of the lounge seat. Available in gloss and satin white versions, it offers a delicate, modern line, suitable for every setting. A solution that combines design and materials of excellence, paired with prestigious finishes and the sophistication of the acrylic shell with the invisible joint. Despite being 170 cm long, it guarantees efficient water distribution with particularly low consumption.

glossy white



ANAFI free-standing bathtub





SPECIFICATIONS

 $170\times75\times60$ H cm

Net weight 48 kg

Water Volume 195 I

Maximum seat width 45 cm

MATERIAL

Acrylic

Steel frame

Reinforced tub, double wall structure

AVAILABLE COLOURS

Glossy white

Satin white

FEATURES

Over flow	V
Chromed click-clack waste	V
Siphon	√
Ajustable feet	1
Headrest	•
Floorstanding tapware	•




✓ StandardOptional



centre wall bathtub















centre wall bathtub

CENTRE WALL SQUARE BATHTUB, FOR ELEGANT AND MODERN SPACES.

Characterised by the clearly defined features of its square shape, which works well with modern and minimalist environments. Available in gloss and satin white versions, it offers the charm of a contemporary creation enhanced by exclusive details. The two backrests are positioned so that they face one another, allowing a different perspective for a comfortable and relaxing bathing experience every time, no one ever the same.

glossy white



ESPRIT centre wall bathtub

SPECIFICATIONS

 $170\times80\times57$ H cm

Water Volume 250 I

Maximum seat width 50 cm

Reinforced tub, double wall structure

AVAILABLE COLOURS

Net weight 48 kg

MATERIAL

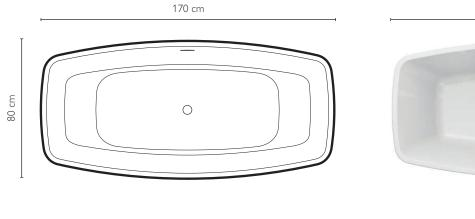
Steel frame

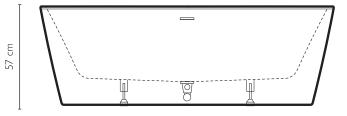
Glossy white

Satin white

Acrylic









170 cm

FEATURES

Over flow	√
Chromed click-clack waste	1
Siphon	√
Ajustable feet	٧
Headrest	•
Floorstanding tapware	•



✓ Standard● Optional



centre wall bathtub / left corner / right corner



centre wall - glossy white





— LEARN MORE

_







CENTRE WALL OR CORNER BATHTUB, FOR IMMERSION IN THE COMFORT OF GENEROUS SPACES.


Its generous proportions and ergonomic shape offer a truly unique immersion experience. Its wide, streamlined edge allows you to store toiletries and accessories. In the corner models, the wide, linear edge allows the installation of an optional glass panel so that the bathtub can also be used as a shower. Available in left corner, right corner and centre wall versions, it comes in gloss or satin white finishes, with a highly distinctive design, encapsulated in reduced dimensions. The seat inside enhances the space available and the overall bathroom experience, thanks to the pleasant feel of the acrylic and the exclusive finishes.

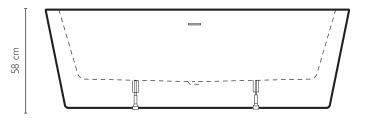


centre wall - satin white

SILBA centre wall bathtub

79 cm





180 cm

 \bigcirc

SPECIFICATIONS

 $180\times79\times58$ H cm

Net weight 48 kg

Water Volume 240 I

Maximum seat width 45 cm

MATERIAL

Acrylic

Steel frame

Reinforced tub, double wall structure

AVAILABLE COLOURS

Glossy white

Satin white

FEATURES

Over flow	√
Chromed click-clack waste	√
Siphon	1
Ajustable feet	1
Headrest	•
Floorstanding tapware	•

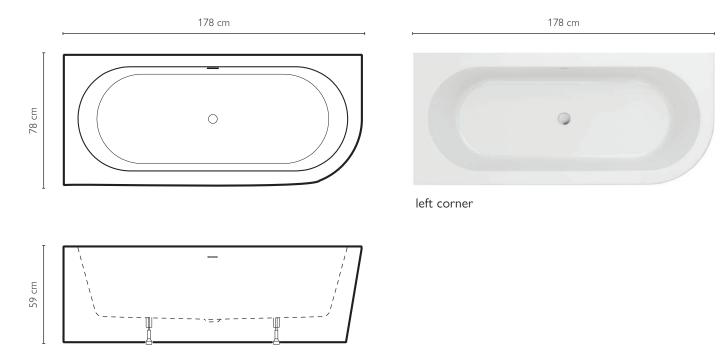


Jacuzz

—— SILBA

left corner / right corner bathtub



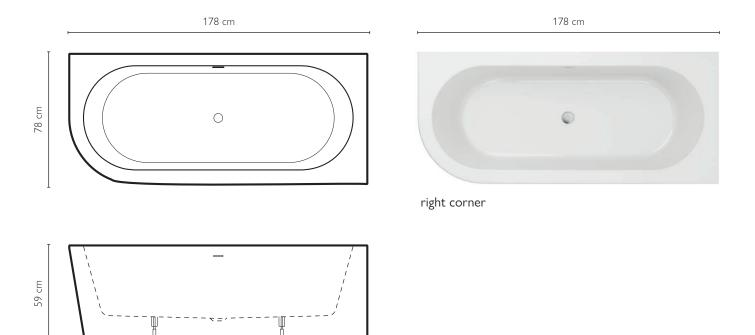


left corner - glossy white



SILBA left corner / right corner bathtub





SPECIFICATIONS

 $178\times78\times59$ H cm

Net weight 45 kg

Water Volume 230 I

Maximum seat width 45 cm

MATERIAL

Acrylic

Steel frame

Reinforced tub, double wall structure

AVAILABLE COLOURS

Glossy white

Satin white

FEATURES

Over flow	1
Chromed click-clack waste	1
Siphon	1
Ajustable feet	1
Headrest	•
Floorstanding tapware	•



✓ StandardOptional



free-standing bathtub



satin white











free-standing bathtub

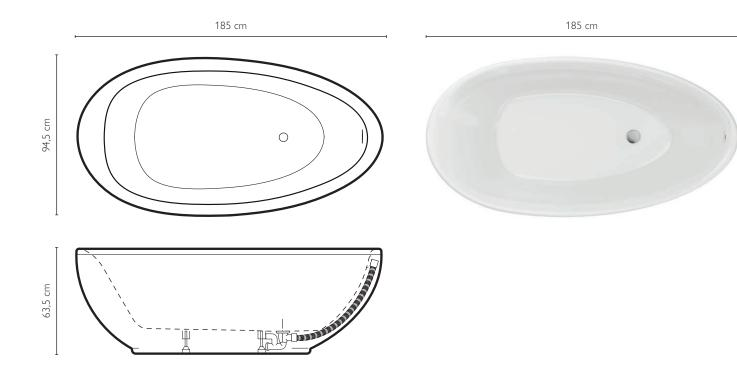
FREE-STANDING BATHTUB, LARGE AND ENTICING, FOR A COMPLETE FEELING.

Is the largest free-standing bathtub in the Lounge range: its ovoid shape and generous, accommodating dimensions guarantee a gratifying bathing experience. The shape of its internal profile incorporates a sinuous and ergonomic backrest to comfortably accommodate bodies of all sizes and offer hours and hours of pure relaxation. Available in gloss or satin white, it offers the allure of a bathtub with a personal and distinctive design.

glossy white







SPECIFICATIONS

185 x 94,5 x 63,5 H cm

Net weight 47 kg

Water Volume 360 I

Maximum seat width 56 cm

MATERIAL

Acrylic

Steel frame

Reinforced tub, double wall structure

AVAILABLE COLOURS

Glossy white

Satin white

FEATURES

Over flow	√
Chromed click-clack waste	√
Siphon	1
Ajustable feet	√
Headrest	•
Floorstanding tapware	•



✓ StandardOptional



free-standing bathtub



satin white









free-standing bathtub



Jacuzz

FREE-STANDING BATHTUB OF TECHSTONE[®], VELVETY TO THE TOUCH AND DESIGNED FOR A COMPLETE RELAX EXPERIENCE.

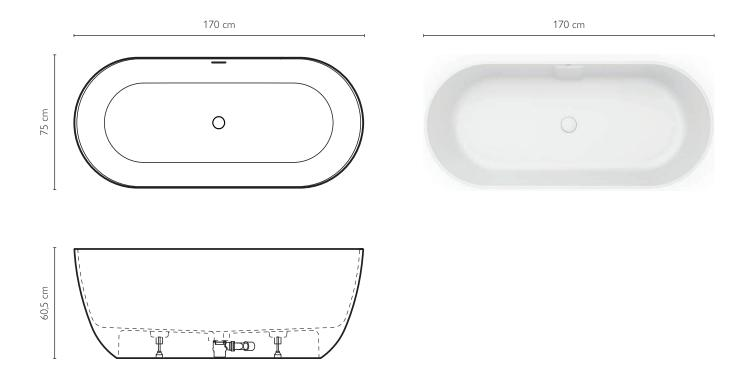
Is the only free-standing bathtub in the Jacuzzi[®] Lounge range made of Techstone[®], a reliable and long-lasting material for premium solutions. Its surface is velvety smooth and soft to the touch, offering a relaxing experience that involves all the senses, even before you sink into the water. Available in satin white Techstone[®], it is characterised by its elegant oval shape and unique shell construction.

satin white



MOOREA free-standing bathtub





SPECIFICATIONS

 $170\times75\times60{,}5$ H cm

Net weight 140 kg

Water Volume 355 I

Maximum seat width 56 cm

MATERIAL

Solid surface Techstone®

Steel frame

Free-standing bath

AVAILABLE COLOURS

Satin white

FEATURES

Over flow	1
Click-clack waste satin white in Techstone®	1
Siphon	1
Ajustable feet	1
Headrest	•
Floorstanding tapware	•



✔ Standard● Optional





Jacvzzi









SPECIFICATIONS

Floorstanding tapware · 99,1 H cm

Single-lever

EQUIPMENT

Hand-held shower

MATERIAL

AISI 316L stainless steel, brushed finish



MORPHOSIS

SPECIFICATIONS

Floorstanding tapware 97,2 H cm

Single-lever

EQUIPMENT

Hand-held shower

MATERIAL

Chrome-plated brass





RAY

SPECIFICATIONS

Floorstanding tapware 105 H cm

Single-lever

EQUIPMENT

Hand-held shower

MATERIAL

Chrome-plated brass

FILLING

High flow

PRESSURE	INCREASED WATERFLOW RATE			
0,5 BAR	18,8 Mixed 11 Single channel (I/min)			
1 BAR	27,7 Mixed 16 Single channel (I/min)			
3 BAR	48,6 Mixed 29 Single channel (I/min)			







STRAIGHT HEADREST

Grey (gel PU)



ROUNDED HEADREST

White (gel $\ensuremath{\mathsf{PU}}\xspace)$



----- LEARN MORE

MODEL	DIMENSION (cm)			VERSION			MATERIAL	COLORS AVAILABLE		PAGE	
	L	Р	н	free standing	centre wall	left corner	right corner		glossy white	satin white	
CHIC	150	80	60	√				Sanitary acrylic	V	V	10
DALMA	155	80	60,5		V	√	V	Sanitary acrylic	V	V	14
ANAFI	170	75	60	V				Sanitary acrylic	√	V	20
ESPRIT	170	80	57	V				Sanitary acrylic	√	V	24
SILBA	180	79	58		V			Sanitary acrylic	V	V	28
SILBA	178	78	59			V	√	Sanitary acrylic	√	V	30
DESIRE	185	94,5	63,5	V				Sanitary acrylic	V	V	34
MOOREA	170	75	60,5	V				Solid surface Techstone®		V	38



Jacuzzi


----- LEARN MORE





DESIGN, DECORATE AND VIEW IN 3D AND 2D

Pro Zone is the Jacuzzi[®] portal devised for architects, designers and authorised dealers, where they can find all the tools to help them in their design tasks: pictures, 3D and 2D models, catalogues, technical specifications, installation data sheets and manuals.





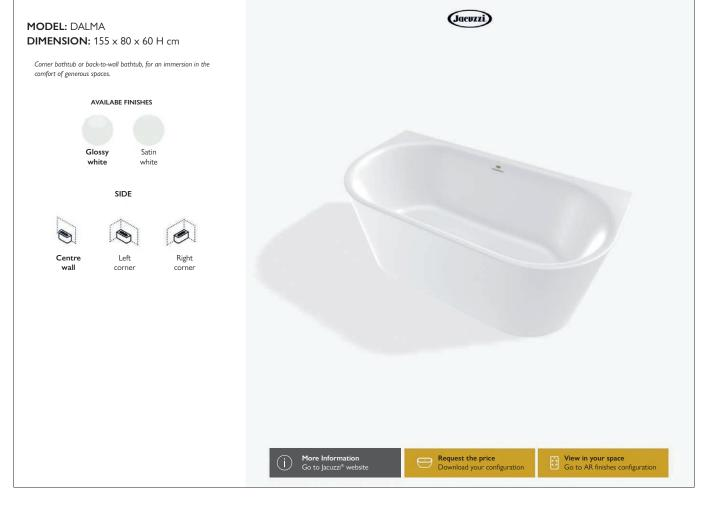
— GET SIGNED UP

VIRTUAL EXPERIENCE




THE NEW JACUZZI® WELLNESS REALITY

The new interactive portal has been launched, with the support of virtual reality, it will allow users to see their chosen Jacuzzi[®] bathtub in 3D. Once users have picked the model most suited to their needs, they will be able to customise it by choosing the finish and then view the final configuration of their bathtub from the Jacuzzi[®] Lounge collection directly in their chosen bathroom.









JACUZZI EUROPE S.p.A.

Direzione e Coordinamento Jacuzzi Brands, LLC. (USA) S.S. Pontebbana km 97,200 33098 Valvasone Arzene (PN) Italia

Via Copernico 38 20125 Milano (Italia)

Tel. +39-0434-859111 Fax +39-0434-85278

www.jacuzzi.com info@jacuzzi.eu COLLECTION LOUNGE BATHS EN - COD 220104004 - 2022